# INTERNATIONAL JOURNAL OF PLANT, ANIMAL AND ENVIRONMENTAL SCIENCES

VOLUME-2, ISSUE-4, OCT-DEC-2012ISSN 2231-4490Copy Rights @ 2012Coden : IJPAESwww.ijpaes.comReceived: 28<sup>th</sup> August-2012Revised: 31<sup>st</sup> August -2012Accepted: 03<sup>rd</sup> September-2012

**Research article** 

#### BORON AND ZINC RESPONSE ON GROWTH IN Vigna radiata L. Wilczek var. Pusa Vishal UNDER SALINITY

Anita S Arora, Shahid Umer<sup>1</sup> and S. N. Mishra<sup>\*</sup>

Department of Botany, M.D. University, Rohtak, Haryana <sup>1</sup>Department of Botany, Jamia Hamdard, Hamdard Nagar, New Delhi

**ABSTRACT:** The study was undertaken to examine optimum concentration of Boron and Zinc needed to mitigate the harmful effect of salinity at early establishment of seedlings including seed germination. Sterilized seeds of *Vigna radiata L.Wilczek* var.Pusa Vishal were germinated and grown under different levels of salt (10 mM – 200 mM NaCl), B( $1 \times 10^{-3} mM - 5 \times 10^{-3} mM$ ) and Zn( $1 \times 10^{-3} mM - 10 \times 10^{-3} mM$ ) under controlled conditions. The seed germination decreased with salinity increase as well as there was decrease in no. of leaves, branches, root-shoot length and dry weight of plants. The decrease was reverted with specific optimal concentration of B( $3 \times 10^{-3} mM$ ) and Zn( $4 \times 10^{-3} mM$ ). The optimum concentration of B and Zn were thus taken for further sand culture experiments based on maximum germination percentage. **Key words**: Salinity, Mungbean, Boron, Zinc.

# INTRODUCTION

Mungbean (*Vigna radiata* L. Wilczek) is an important traditional legume crop of India characterized by a relative high content of protein [23] and excellent nutritional attributes in terms of methionine and cysteine in adequate quantities otherwise lacking in other food crops (Tsou and Hsu, 2000). Salinity is serious problem for agriculture [14]. The var. Pusa Vishal is preferred for its short growth duration, MYMV (Mungbean Yellow Mosaic Viruses) tolerance, bold seed size, shiny green colour and its ability to fit in various cropping systems (Chandra and Tickoo, 2004). However, the soil salinity is a major limitation to legume production [1]. Salt stress causes decline in seed germination, shoot-root lengths, fresh mass and seedling vigor in mungbean [31, 25]. It is demonstrated that increasing levels of salinity or osmotic stress remarkably decreased seed germination, seedling vigor

and hydrolytic enzymes influencing growth in other legumes also [34, 44, 25, 33] demonstrated salinity caused decrease in mungbean and other plant growth could be mitigated by bioinoculants or hormones. Salt stress is implicated in ionic stress [4] must be culminating into micronutrient imbalances consequently limiting the growth and establishment of plants.

Zn deficiency is one of the most common widespread disorders in plants and soils of different regions of India [39]. Importance of Zn as a micronutrient in crop production has increased in recent years [13], hence considered to be the most yield-limiting micronutrient [12, 10]. The Zn essentially is being employed in functional and structural component of several enzymes (Vallee and Auld, 1990), such as carbonic anhydrase, alcohol dehydrase, alkaline phosphatase, phospholipase, carboxypeptidase [8] and RNA polymerase [36].

Further, plants emerging from seeds with lower Zn could be highly sensitive to biotic and abiotic stresses [28]. Zn enriched seeds performs better with respect to seed germination, seedling growth and yield of crops [5]. The foliar application of Zn modulates the plant growth and production in mungbean including straw yield and crude protein in seeds [19,20] has also indicated that foliar application of Zn, Mn, Fe and Mg significantly increased growth and yield in mungbean plants. Recently, it is suggested that salinity induced decrease in leaf, stem and root dry weights could be diminished with applications of Zn on pistachio seedlings [37].

# Copyrights@2012 IJPAES ISSN 2231-4490

B, another essential element for all vascular plants, whose deficiency or excess causes impairments in several metabolic and physiological processes [35, 6] including cell wall structure and function [29]. In fact, B has a critical role in growing tissues and any imbalance may inhibit the vegetative and reproductive stages in plants [9]. The Boron toxicity under saline condition is noted [27]. Salinity causes leaf injury due to B deficiency in tomato and cucumber plants [3, 11] have mentioned that increased level of NaCl decreases B in tissues. Further, [43] have proposed that there would be a lower uptake of chloride in the presence of B and vice-versa, forwarded explanation for less toxic effects on growth under combined salinity and B stress. These observations indicate that there must be specific interaction of elements especially micronutrients with in the tissue which must be evaluated in terms of growth consequences.

Therefore, the present study was aimed to analyze the effect of B and Zn individually as well as together on germination and growth in terms of root, shoot length, number of leaves and branches, dry weight and yield in the Pusa Vishal under salinity. Two types of experimental designs i.e., Germination in petridish and Pot culture were selected to find out the optimum concentration of B and Zn to alleviate the salinity stress in this variety.

## MATERIALS AND METHODS

Seeds of Vigna radiata (L.) Wilczek (var. Pusa Vishal)

were collected from Indian Agricultural Research Institute (IARI), New Delhi. Seeds were surface sterilized with 0.1% CaOCl<sub>2</sub> for 3-5 minutes and washed thoroughly with water before sowing.

Hundred seeds in petridishes lined with Whatman's filter paper were allowed to germinate in growth chamber under controlled condition (Temp.  $25 \pm 2^{\circ}$ C, light 75 Wm<sup>-2</sup> and RH 70%).

The germinating seeds were watered with half-strength Hoagland nutrient solution (pH 6.5) contained NaCl, B and Zn in the range of 10, 20, 40, 60, 80, 100 and 200 mM NaCl;  $1 \times 10^{-3}$ ,  $2 \times 10^{-3}$ ,  $3 \times 10^{-3}$ ,  $4 \times 10^{-3}$  and  $5 \times 10^{-3}$  mM B and  $1 \times 10^{-3}$ ,  $2 \times 10^{-3}$ ,  $4 \times 10^{-3}$ ,  $5 \times 10^{-3}$  and  $10 \times 10^{-3}$  mM Zn respectively. Based on observations for optimum response at the germination stage, the NaCl concentration of 100 mM, B:  $1 \times 10^{-3}$  mM and  $3 \times 10^{-3}$  mM; Zn:  $1 \times 10^{-3}$  mM and  $4 \times 10^{-3}$  mM were selected for further experiments.

Daily counts of the number of germinated seeds were recorded for 10 days in three replicates of each petridish.

A sand filled pot experiment was conducted, where the quartz sand of particle size 0.25 to 0.54 mm (obtained by sieving the crude sand) washed with stream of water and used. The water washed sand was treated with a mixture of 1% oxalic acid (W/V) in 17% HCl (V/V) followed by thorough washing with de-ionized water.

The pots were irrigated with Hoagland nutrient solution (500 ml) each day containing various salt combinations as mentioned in case of petridish experiments. There were three replicates for each treatment. Plants were harvested after 60 days.

The data for root length, shoot length, number of branches, number of leaves, dry weight were recorded pre-flowering (20 days), post-flowering (40 days) and maturity of crop (60 days). Data are expressed as Mean  $\pm$  S.E.

## **RESULTS AND DISCUSSIONS**

The seeds germination was decreased linearly depending on salinity levels (Fig.1). [23] have recorded similar responses in different genotypes of mungbean. This corroborates further with the observation in Phaseolus also [18]. The germination reduction could be due to imbalance in osmotic or ionic concentration rendering ionic toxicity [22], which varies from plant species to species [26]. Germinability indicates the establishment of seedling and crops production.

Application of B and Zn elevated the germinability of seeds under NaCl stress, the germination percentage was maximum at  $3 \times 10^{-3}$  mM of B and  $4 \times 10^{-3}$  mM of Zn (Fig. 2 and 3). The essentiality of B for growth and development of higher plants has been demonstrated earlier also [21, 17].

The B and Zn potentiated the seed germination compared with that of control seeds. The B and Zn supplementation individually or together in pot experiments alleviated the salinity (100 mM NaCl) effect on germination (Fig.4), the

optimum response was like as in case of petridish culture at  $3 \times 10^{-3}$  mM B and  $4 \times 10^{-3}$  mM Zn. The B positive effect might be due to water uptake by maintaining integrity of cell wall and cell membrane and thus reduced ionic toxicity arising under salinity (Goldbach and Wimmer, 2007).

The inability of seeds to germinate under salinity could be due to B and Zn deficiency along with other nutrients, and membrane leakage [31, 33] which could be restored optimally at specific concentration.

The result substantiates the understanding that salinity impaired essential nutrients required to activate the embryo axis and enzymes therein could be replenished or modulated by a specific concentration of B and Zn.

Pot experiments revealed that 100 mM NaCl reduced (30-40%) the root length (Fig. 5), shoot length (Fig. 6), number of leaves (Fig. 7), branching (Fig. 8) and dry mass accumulation (Fig. 9) over control. The reductions were over control. Application of B and Zn and their combination checked the decline in growth attributes in stressed plants at all the stages (Fig.5-9).

[30] have also shown that under salinity condition mungbean growth and yield were adversely affected but checked with applications of Zn either pre-treatment of seed or foliar application. The combined effect of B and Zn under salinity has not yet been examined in var. Pusa Vishal of mungbean and the present study indicates the stress amelioration at specific concentration.

Alpaslan and Gunes (2001) have observed that membrane permeability of the tomato and cucumber was significantly augmented by the rising levels of applied B under salinity.

The results suggest that salinity (100mM Nacl) effect could be mitigated by specific concentration of B and Zn in case of this variety.

It is suggested that the negative effect of salt stress on mungbean growth could be mitigated by foliar spray or soil application of Zn [16, 40, 37] or B [2]. It is perceived that optimized B and Zn application from beginning of the plant life could maintain the cell wall plasticity, cell elongation thus integral plasma membrane and related metabolic activities otherwise hampered [3].

The present study is tempted to suggest that B and Zn application under both normal and salinity stress, provides better chance of survival of seeds and seedlings may lead to better growth and yield. Further, B and Zn being critical for growth, their application appears to be an efficient measure to minimize the negative effect of salinity and improvement of growth even under high saline (100 mM NaCl) condition.

Moreover, experiments are in progress to understand the B and Zn response on metabolites implicated in growth.

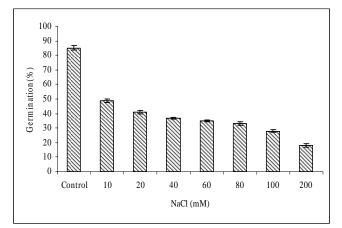


Fig. 1: Effect of salinity on germination in var. Pusa Vishal Data are Mean ± S.E. of 3 replicates

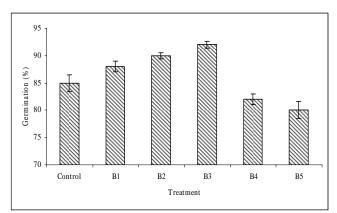


Fig.2: Effect of Boron( B) on germination under salinity (100 mM NaCl) B1=  $1 \times 10^{-3}$  mM, B2 =  $2 \times 10^{-3}$  mM, B3 =  $3 \times 10^{-3}$  mM, B4 =  $4 \times 10^{-3}$  mM, B5 =  $5 \times 10^{-3}$  mM

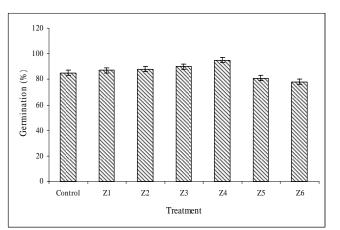


Figure 3: Effect of Zn on germination under salinity (100 mM NaCl) Z1 =  $1 \times 10^{-3}$  mM, Z2 =  $2 \times 10^{-3}$  mM, Z3 =  $3 \times 10^{-3}$  mM, Z4 =  $4 \times 10^{-3}$  mM, Z5 =  $5 \times 10^{-3}$  mM, Z6 =  $10 \times 10^{-3}$  mM

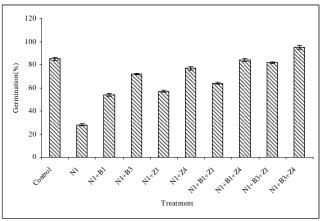


Fig. 4: Effect of different combination of B & Zn on germination of mungbean under salinity N1 = 100 mM NaCl, B1=  $1 \times 10^{-3}$  mM, B2 =  $2 \times 10^{-3}$  mM, B3 =  $3 \times 10^{-3}$  mM, B4 =  $4 \times 10^{-3}$  mM, B5 =  $5 \times 10^{-3}$  mM, Z1 =  $1 \times 10^{-3}$  mM, Z2 =  $2 \times 10^{-3}$  mM, Z3 =  $3 \times 10^{-3}$  mM, Z4 =  $4 \times 10^{-3}$  mM, Z5 =  $5 \times 10^{-3}$  mM, Z6 =  $10 \times 10^{-3}$  mM

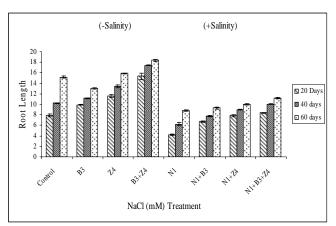


Fig. 5: Effect of salinity(100mM NaCl) on root length (cm) in mungbean N1 = 100 mM NaCl, B1=  $1 \times 10^{-3}$  mM, B2 =  $2 \times 10^{-3}$  mM, B3 =  $3 \times 10^{-3}$  mM, B4 =  $4 \times 10^{-3}$  mM, B5 =  $5 \times 10^{-3}$  mM, Z1 =  $1 \times 10^{-3}$  mM, Z2 =  $2 \times 10^{-3}$  mM, Z3 =  $3 \times 10^{-3}$  mM, Z4 =  $4 \times 10^{-3}$  mM, Z5 =  $5 \times 10^{-3}$  mM, Z6 =  $10 \times 10^{-3}$  mM

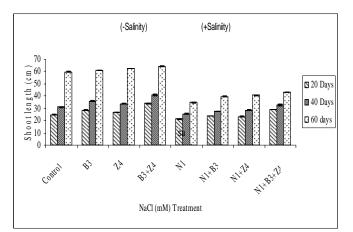


Fig. 6: Effect of salinity on shoot length (cm) in mungbean

N1 = 100 mM NaCl, B1=  $1 \times 10^{-3}$  mM, B2 =  $2 \times 10^{-3}$  mM, B3 =  $3 \times 10^{-3}$  mM, B4 =  $4 \times 10^{-3}$  mM, B5 =  $5 \times 10^{-3}$  mM, Z1 =  $1 \times 10^{-3}$  mM, Z2 =  $2 \times 10^{-3}$  mM, Z3 =  $3 \times 10^{-3}$  mM, Z4 =  $4 \times 10^{-3}$  mM, Z5 =  $5 \times 10^{-3}$  mM, Z6 =  $10 \times 10^{-3}$  mM

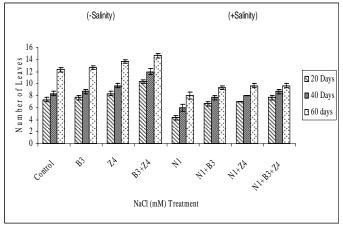


Fig. 7: Effect of salinity on no. of leaves in mungbean

International Journal of Plant, Animal and Environmental Sciences Available online at <u>www.ijpaes.com</u>

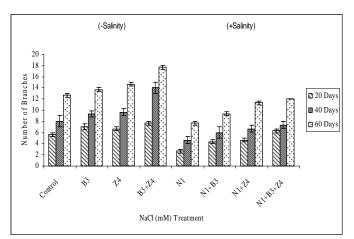


Fig. 8: Effect of salinity on no. of branches in mungbean

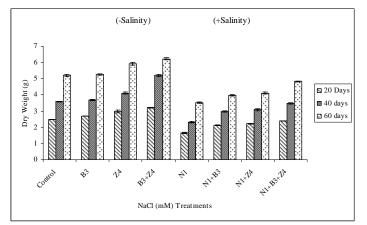


Fig. 9: Effect of salinity on dry weight (g) in mungbean

## REFERENCES

- [1] Abd-Alla M H, Vuang, T.D., Harper, J E. 1998: Genotypic differences in dinitrogen fixation response to NaCl stress in intact and grafted soybean. Crop Sci. 38, 72-77.
- [2] Ahmad, W., Niaz, A., Kanwal, S. Rahmatullah, Khalid Rasheed, M. 2009: Role of Boron in plant growth: A review. J.Agric. Res. 47, 329-338.
- [3] Alpaslan, M., Gunes, A. 2001: Interactive effect of Boron and salinity stress on the growth, membrane permeability and mineral composition of tomato and cucumber plants. Plant and Soil. 236, 123-128.
- [4] Benlloch-Gonzalez, M., Fournier, J.M., Ramos, J., Benlloch, M. 2005: Strategies underlying salt tolerance in halophytes are present in Cynara cardunculus. Plant Sci. 168, 653-659.
- [5] Cakmak, I., Torun, B., Erenoglu, B., Kalayci, M., Yilmaz, A., Ekiz, H., Brun H.J. 1996: Zinc deficiency in soils and plants in Turkey and plant mechanism involved in Zinc deficiency, Turk. J Agric. (Special issue), 13-23.
- [6] Camacho-Cristobal, J.J., Rexach, J., Gonzaleg-Fontes, A. 2008: Boron in plants: Deficiency and toxicity. Integrative Plant Biology. 50, 1247-1255.
- [7] Chandra, N., Tickoo, J.L. 2004: Seed production, distribution and extension of Pusa Vishal in different states of India. Proceedings of the final workshop and planning meeting, Punjab Agricultural University, Punjab, 27-31.

- [8] Coleman, J.E. 1991: Zinc proteins: Enzymes, storage proteins, transcription factors and Replication Proteins. Ann. Rev., Biochem. 61, 897-946.
- [9] Dell, B., Huang, L.1997: Physiological response of plants to low boron. Plant Soil. 193, 103-120.
- [10] Duffy, B. 2007, Zinc and plant disease, In. Mineral nutrition and plant disease. L.E. Datnoff, W.H. Elmer, and D.M. Huber Eds., 155-175.
- [11] Eraslan, F., Inal, A., Pilbeam, D.J., Gunes, A. 2008: Interactive effects of salicylic acid and silicon on oxidative damage and antioxidant activity in spinach grown under Boron toxicity and salinity. Plant Growth Regul. 55, 207-219.
- [12] Fageria, N.K., Baligar, V.C. 2005: Growth components and Zinc recovery efficiency of upland rice genotypes. Pesq. Agropec. Bras. 40, 1211-1215.
- [13] Fageria, N.K. 2009: The use of nutrients in crop plants, Boca Raton. F.L., CRC Press.
- [14] FAO (2008): FAO land and plant nutrition management science, http://www.fao.org/ ag/agl/agll/spush
- [15] Goldbach, H.E., Wimmer, M.A. 2007: Boron in plants and animals: Is there a role beyond cell-wall structure?. J. Plant Nutr. Soil Sci. 170, 39-48.
- [16] Gupta, P.K., Sharma, N.N. Acharya, H.K. Gupta, S.K., Mali, C., Henry, A. Kumar, D. and Singh, N.B. 2003: Response of mungbean to zinc and iron on vertisols in south-eastern plain of Rajasthan. Adv. Arid Legume Res., 259-262.
- [17] Herrera-Rodriguez, M B., González-Fontes, A., Rexach, J., Camacho-Cristobal, J.J., Maldonado, J.M., Navarro-Gochicoa, M.T. 2010: Role of boron in vascular plants and response mechanism to Boron stresses. Plant Stress. 4, 115-122
- [18] Jeanette, S., Bayuelo-Jimenze, Richard, C. and Jonathan, P.L. 2002: Seed physiology, production and technology: salinity tolerance of Phaseolus species during germination and early seedling growth. Crop Sci. 42, 1584-1594
- [19] Kassab, O.M. 2005: Soil moisture stress and micronutrients foliar application effects on growth and yield of mungbean plants. J. Agric. Sci. 30, 247-256.
- [20] Krishna, S. 1995: Effect of sulphur and zinc application on yield, sand Zn uptake and protein content of mung (green gram). Legume Res. 18, 89-92.
- [21] Marschner, H 1995: Mineral nutrition of higher plants. Academic press, San Diego, USA, 379-396.
- [22] Mayer, A.M., Polyakoff-Mayber, A. 1982: The germination of seeds. Pergamm Press, Oxford.
- [23] Mensah, J.K. and Ihenyen, J. 2009: Effects of salinity on germination, seedling establishment and yield of three genotypes of mungbean in Edo State, Nigeria. Nigerian Ann. of Natural Sciences. 8, 17-24.
- [24] Mensah, J.K. and Olukoya, R. Tope 2007: Performance of mung beans (Vigna mungo L. Hepper) grown in mid-west Nigeria. American-Eurasian J. Agric. Environ. Sci. 2, 696-701
- [25] Mishra N and Dwivedi U. N. 2004: Genotypic difference in salinity tolerance of green gram cultivars. Plant Sci. 166, 1135-1142
- [26] Munns, R. 2002: Comparative physiology of salt and water stress. Plant Cell Environ. 25, 239-250.
- [27] Nable R.O., Banuelos, G.S., Paull, J.G. 1997: Boron toxicity. Plant and Soil. 193, 181-198.
- [28] Obata, H., Kawamura, S., Senoo, K., Tanaka, A 1999: Changes in the level of protein and activity of Cu/Zn Superoxide dismutase in Zinc deficient rice plants Oryza savita L. Soil Sci. Plant Nutr. 45, 891-896.
- [29] O'Neill M.A., Ishii, T., Albershim, P., Darvill, A.G. 2004: Rhamnogalacturonan II: Structure and function of a borate cross-linked cell wall pectic polysaccharite. Ann. Rep. Plant Biol. 55, 109-139.
- [30] Pandey S., Bahuguna, R.N., Pal M., Trivedi, A.K., Hemantaranjan A., Srivastava, J.P.2010: Effect of Pretreatment and foliar application of Zn on growth and yield components of mungbean under induced salinity. Indian J. Plant Physiol. 15, 164-167.
- [31] Promila, K., Kumar, S. 2000: Vigna radiata seed germination under salinity. Biol. Plant. 43, 423-426
- [32] Rabie, G.H. 2005: Influence of arbuscular mycorrhizal fungi and kinetin on the response mungbean plants to irrigation with sea water. Mycorrhiza. 15, 225-230.

- [33] Rabie,G.H. and Almadini, A.M. 2005: Role of bioinoculants in development of salt-tolerance of vicia faba plants under salinity stress. African J Biotech. 4, 210-222.
- [34] Raptan, P.K., Hamid, A. Khaliq, Q.A. Solaiman, A.R.M., Ahmed, J.U., Karim, M.A.2001: Salinity tolerance of blackgram and mungbean: Dry matter accumulation in different plant parts. Korean J. Crop Sci. 46, 380-386.
- [35] Reid, R. 2007: Identification of boron transporter genes likely to be responsible for tolerance to boron toxicity in wheat and barley. Plant and Cell Physiol. 48, 1673-1678.
- [36] Romheld, V., Marschner, H 1991: Function of micronutrients in plants. Micronutrients in Agriculture, In JJ Mortvedt, FR Cox, LM Shuman, RM Welch, eds, Ed 2. Soil Science Society of America, Madison, Wl, pp 297-328
- [37] Shahriaripour, R., Tajabadi, P., Mozaffari, V., Dashti H., Adhami, E 2010: Effects of salinity and soil
- [38] Zinc application on growth and chemical composition of Pistachio seedlings. Plant Nutri. 33, 1166-1179.
- [39] Takkar, P.N., Chhibba, I.M., Mehta, S.K. 1989: Twenty years of Coordinated Research on Micronutrients in Soil and Plants. Bull. Indian Ins.Soil Sci. Bhopal, India
- [40] Thalooth, A.T., Tawfiq, M.M., H. Magda Mohamed 2006: A comparative study on the effect of foliar application of zinc, potassium and magnesium on growth, yield and some chemical constituents of mungbean plants grown under water stress conditions. World J.Agric. Sc. 2, 37-46.
- [41] Tsou, S.C.S. and Hsu, M.A. 2000: Proc. First International mungbean Symposium February 1978. AVRDC. Taiwan
- [42] Vallee, B.L.; Auld, D.S. 1990: Zinc coordination, function and structure of zinc enzymes and other proteins. Biochemistry. 29, 5647-5659.
- [43] Yermiyahu, U., Ben-Gal, A., Keren R. and Reid, R.J. 2008: Combined effects of salinity and excess boron on plant growth and yield. Plant and Soil. 304, 73-87.
- [44] Yupsanis, T., Kefalas, P.S., Eleftheriou, P., Kotinis, K. 2001: RN-ase and DN-ase activities in the alfalfa and Lentil grown in isoosmotic solutions of NaCl and mannitol. J. Plant Physiol. 158, 921-927.

International Journal of Plant, Animal and Environmental Sciences Available online at <u>www.ijpaes.com</u> Page: 138