INTERNATIONAL JOURNAL OF PLANT, ANIMAL AND ENVIRONMENTAL SCIENCES

Volume-3, Issue-1	, Jan-Mar-2013	ISSN 2231-4490
Copyrights@2013	Cođen : IJI	PAES www.ijpaes.com
Received: 08 th Jan-2013	Revised: 16 th Jan-2013	Accepted: 16 th Jan -2013

Research article

A STUDY ON THE SOIL-PLANT INTERACTIONS OF *CYCLAMEN ALPINUM* DAMMANN EX SPRENGER (MYRSINACEAE) DISTRIBUTED IN SOUTH-WEST ANATOLIA

Olcay Düşen^{1*}, Ramazan Mammadov¹, İGökhan Deniz², Berna Öden³, Özgür Gül¹

¹ Pamukkale University, Faculty of Arts and Sciences, Deparment of Biology, Denizli, Turkey ² Akdeniz University, Faculty of Arts and Sciences, Deparment of Biology, Antalya, Turkey ³ Muğla University, Faculty of Arts and Sciences, Deparment of Biology, Muğla, Turkey e-mail: odusen@pamukkale.edu.tr, o_dusen@hotmail.com

ABSTRACT : In this study, the soil-plant interactions of the *Cyclamen alpinum* species Dammann ex Sprenger which was collected in South-West Anatolia were studied. Soil and plant samples were collected from Mugla, Denizli and Antalya regions in vegetative and generative growth periods. The soil and plant samples collected from 12 different localities in these regions. The analysis of N%, P% and K% in the below-ground and above-ground parts of the plant was carried out. In addition, soil samples were collected and their physical and chemical aspects were analyzed. The soil and plant analysis results were evaluated statistically were established. **Keywords:** *Cyclamen alpinum*, Myrsinaceae, soil-plant interactions, Turkey.

INTRODUCTION

Turkey has for several reasons such as it is the meeting place of three phytogeographical regions (the Euro-Siberian, Mediterranean and Irano-Turanian regions), Anatolia forms a bridge between Southern Europe and the flora of South-West Asia, many genera and sections have their centre of diversity in Anatolia and species endemism is high, a particularly interesting flora [6]. Therefore, the flora of Turkey there are more than 9000 plant species and about 3000 are endemic.

Geophytes (bulbs, tubers and rhizomes plants) with its 26 genus and about 500 species, have a very important place in Turkey. The genus *Cyclamen* L. was formerly classified in the family Primulaceae but recently has been reclassified in the family Myrsinaceae [13]. *Cyclamen* is a genus of c. 21 species of tuberous perennials with bright, colourful flowers that are widely grown in gardens and as houseplants [21]. *Cyclamen* are primarily distributed around the Mediterranean, but extend eastwards as far as the shore of the Caspian sea. There is also a single isolated species (*C. somalense* Thulin & Warfa) to be found in a small patch of Somalia [20]. The species of tuberous subterranean bulb formed by swelling of the hypocotyl, conspicuously reflexed corolla lobes, and coiled fruiting pedicels [2]. *Cyclamen* tubers have toxic saponins in plenty amounts. Even the tubers have posinous saponin, wild boar look for to collect and eat them without any post effect [22]. The genus *Cyclamen* is known as "sıklamen, domuzturpu, topalak, yersomunu" by local people in South-West Anatolia. *Cyclamen* genus is represented by 12 species in Turkey and 6 of them are endemic to Anatolia [7,11].

Cyclamen trochopteranthum O.Schwarz has a confusing history, having been identified in the last part of the 19th century and described as *Cyclamen alpinum* Sprenger. It remained known as *C. alpinum* until 1975, when it was described as *C. trochopteranthum* by Otto Schwarz. *Cyclamen trochopteranthum* is a species distributed in the southwestern part of Turkey, but the *C. trochopteranthum* described in 1975 is today describe again as *C. alpinum* [5].

The aim of this study was to determine element concentrations of the below-ground and above-ground parts of *C. alpinum* at different growth stages and was to evaluate the soil-plant relations of this species following its natural distribution in in Muğla, Denizli and Antalya regions from South-West Anatolia.

MATERIAL AND METHODS

Soil and plant samples of *Cyclamen alpinum* were collected from 12 different localities in South-West Anatolia in vegetative and generative growth periods (Table 1, Figure 1). *C. alpinum* specimens were dried according to standard herbarium techniques and preserved in the Pamukkale University Herbarium (PAMUH), Muğla University Herbarium (MUH) and Akdeniz University Herbarium (AKDU). The Flora of Turkey [7] were utilised in the identification of the specimens and also confirmed by comparison with the herbarium samples of the examined species in the Ege University Herbarium (EGE), Pamukkale University Herbarium (PAMUH) and Muğla University Herbarium (MUH) herbaria.

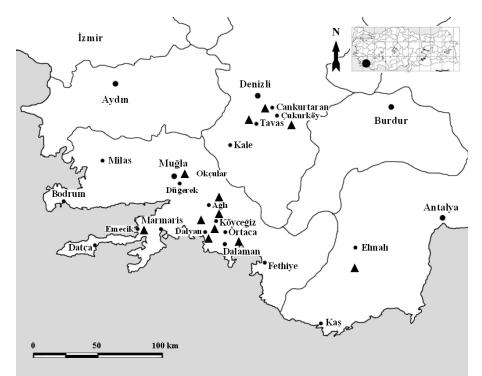


Figure 1. Map showing the collection sites of Cyclamen alpinum in South-West Anatolia

Table 1. Localities of Cyclamen alpinum in Western Anatolia, where the soil and plant samples were
collected.

Denizli	
1	Çukurköy, in the field, 560 m.
2	Cankurtaran, roadsides, stony places, 640 m.
3	Tavas road, open places, 720 m.
Muğla	
4	Marmaris, Emecik, under and openings in Quercus coccifera forests, 110 m.
5	Köyceğiz, Kazancı, under and openings in Pinus brutia forests, 60 m
6	Ortaca, Okçular to Kazandibi, under and openings in Pinus brutia forests, 255 m.
7	Düğerek village, Cemetery, under and openings in Pinus brutia forests, 620 m.
8	Dalyan, Marmarlı, under and openings in Pinus brutia forests, 50 m.
9	Köyceğiz, south of Ağlı village, under and openings in Pinus nigra forests, 1420 m.
10	Köyceğiz, north of Ağlı village, under and openings in Pinus nigra forests, 1520 m.
11	Muğla to Düğerek Village, open places, 620 m.
Antalya	
12	Antalya-Elmalı, entering road of Cedar Research Forest, under and openings in
	Juniperus excelsa and Quercus coccifera forests, 1100 m.

Copyrights@2013 IJPAES ISSN 2231-4490

The soil samples were collected from the same localities from where plants were collected during the flowering period. The below-ground and aboveground parts of plant samples were collected during flowering period for plant analysis. The below-ground and aboveground parts of plant samples were divided into small pieces and dried at 70 $^{\circ}$ C in an oven for 48 hours and then ground with a commercial blender and prepared for analysis. Nitrogen, phosporus and potassium analysis of plant samples was carried out in in Muğla and Denizli Provincial Directorate of Agriculture. The soil samples were collected from the localities given in Table 1. The litter on the surface of the soil was removed, and the soil samples were collected from 25-30 cm depth. About one kilo of each sample was placed and brought to the laboratory. They were left under laboratory conditions for air-drying and analysed for different physico-chemical characteristics. Structure was analyzed by the Bouyoucus hydrometer method, pH by Beckman pH meter, CaCO₃% by Scheibler Calcimeter and total salinity designate by conductive bridge. Organic material was determinated by the Walkey- Black method and N% by Kjeldahl's method, P% by ammonium molibdate-tin chloride method and K% by flame photometer [4,1]. The t test was used to evaluate all values obtained. Amount of other useful elements (Na, Ca, Mg, Fe, Cu, Zn, Mn) were determined with AAS in Muğla and Denizli Provincial Directorate of Agriculture. The analysis of plants and soil samples were evaluated according to Kaçar [12].

RESULTS AND DISCUSSION

General Distribution

C. alpinum is a East Mediterranean element and is distributed in the south-western part of Turkey, especially in Antalya, Muğla, Denizli, Burdur, and Isparta. It prefers organic rich soils that are formed from under and in clearings of *Pinus brutia* or *Juniperus excelsa* forest, or under *Cedrus libani* or *Liquidambar orientalis* woods, stony ground under busheas, limestone and serpentine screes at 350-1500 m. Flowering time is February-April depending on the altitude [7]. However, some populations of this species can be found close to sea level in Dalyan and Marmaris, and there are populations growing at 1670 m on Sandras Mountain, as well [19].

Phenological Observations

Phenological observations of this study are as follows; the leaf development of *C. alpinum* is January, the leaf maturation of this species occurs at the beginning of May, flowering time is February-April depending on the altitude, fruiting time is in the middle of March, the seed maturation of this species occurs in the end of June and the above ground parts of plant dries in July.

Physical characters of soil

The results of physical analysis from the soil samples collected from the distrubution area of C. alpinum are presented in Table 2. According to physical analysis results, the species generally grows on clavish, loamy, clavish-loamy and sandy-clavish-loamy soils. It has been reported by various researchers that plants such as Reseda lutea L. [8], Cistus creticus L. and Cistus salviifolius L. [3], Iris pseudacorus L. [10], Ceratonia siliqua L. [9], Inula graveolens (L.) Desf. [9], Asphodelus aestivus L. [18], Vitex agnus-castus L. [9], Capparis spinosa L. and C. ovata Desf. [17] which, like C. alpinum, are generally prefer clavish, loamy, clavish-loamy and sandyclavish-loamy soils. The pH of the soil samples ranged from 6.28 to 8.16. Soil analysis data show that C. alpinum is preferred moderately alkaline, slightly alkaline and rarely neutral soil. It has been observed that some plants such as Vitex agnus-castus L. [9], Myrtus communis L. [9], Inula graveolens (L.) Desf. [9], Inula viscosa (L.) Aiton [9], Pistacia lentiscus L. [9], Asphodelus aestivus L. [18], Vicia sativa L. [9], Pancratium maritimum L. [14], Capparis spinosa L. and C. ovata Desf. [17] prefer moderately alkaline, slightly alkaline and neutral soils, as does C. alpinum. The concentration of CaCO₃ ranged from 1.44 % to 25.90 %. However, the species was collected from soil containing poor or rich concentration of CaCO₃. It has been reported by various researchers that plants such as Vitex agnus-castus L. [9], Pistacia lentiscus L. [9], Asphodelus aestivus L. [18], Vicia sativa L. [9], Capparis spinosa L. and C. ovata Desf. [17], Cistus creticus L. [3], Iris pseudacorus L. [10], which, like C. alpinum, are generally prefer soils poor in $CaCO_3$ and various researchers that plants such as Reseda lutea L. [8], Cistus salviifolius L. [3], which, like C. alpinum, are generally prefer soils rich in CaCO₃. Soil salinity values varied between 0.028-824.0 microgr/cm³. C.alpinum grows on all kinds of soils according to salinity range.

Copyrights@2013 IJPAES ISSN 2231-4490

	Table 2. Physical and chemical analysis results of the solis										
	Texture	pН	Salinity (microgr/cm ³)	CaCO ₃ (%)	Org.	Vegetative period			Generative period		
Loc.					Mat.	Ν	Р	K	Ν	Р	K
					(%)	(%)	(ppm)	(ppm)	(%)	(ppm)	(ppm)
1	Clayish	7.75	437.0	10.80	9.30	0.465	0.68	723.0	0.432	0.43	631.0
2	Clayish	7.62	395.0	11.26	8.34	0.396	0.76	635.0	0.341	0.34	612.0
3	Clayish	7.03	486.0	9.56	9.67	0.420	0.46	698.0	0.386	0.38	621.0
4	Clayish –Loamy	7.40	824.0	1.44	9.86	0.493	0.56	281.0	0.413	0.23	191.0
5	Clayish –Loamy	6.78	210.0	1.44	3.24	0.162	1.62	129.0	0.142	0.92	103.0
6	Loamy	7.90	132.0	14.06	1.96	0.098	1.40	81.00	0.063	1.38	78.00
7	Loamy	8.00	378.0	25.90	5.16	0.259	1.30	366.0	0.217	0.98	342.0
8	Clayish	7.50	0.028	2.90	8.12	0.189	4.81	753.0	0.174	3.62	694.0
9	Clayish –Loamy	6.60	0.048	2.18	5.97	0.211	5.34	62.17	0.173	4.96	61.26
10	Clayish –Loamy	6.28	0.87	2.46	4.93	0.286	4.62	73.27	0.243	4.16	73.07
11	Loamy	8.16	294.0	19.80	6.12	0.264	1.45	307.0	0.185	1.12	294.0
12	Sandy-Clayish-	7.68	497.0	2.44	4.76	0.238	9.07	242.2	0.143	7.16	203.3
Min.	Loamy	6.28	0.028	1.44	1.96	0.098	0.46	62.17	0.063	0.23	61.26
Max.		8.16	824.0	25.90	9.86	0.493	9.07	753.0	0.432	7.16	694.0
Mea n		7.39	304.49	8.68	6.45	0.290	2.67	362.5	0.242	2.14	325.3
S.D.		0.17	72.16	2.33	0.74	0.036	0.77	77.90	0.03	0.65	71.62

 Table 2. Physical and chemical analysis results of the soils

Min.: Minimum, Max.: Maximum, S.D.: Standard Deviation

	Vegetative period Generative period					period
Locality	%N	%P	%K	%N	%P	%К
1	1.91	0.21	2.50	1.78	0.19	2.36
2	2.14	0.45	3.16	2.01	0.36	2.98
3	1.74	0.36	2.86	1.73	0.17	2.64
4	1.84	0.26	3.05	1.83	0.20	2.86
5	1.98	0.21	3.87	1.84	0.14	3.40
6	1.70	0.29	3.21	1.62	0.22	3.14
7	2.45	0.22	2.41	2.39	0.14	2.16
8	2.13	0.46	2.96	2.01	0.29	2.18
9	2.29	0.24	3.18	2.16	0.07	3.06
10	1.98	0.36	3.76	1.76	0.16	3.85
11	2.67	0.27	2.16	2.54	0.11	1.36
12	2.08	0.24	2.64	1.84	0.17	1.93
Min.	1.70	0.21	2.16	1.62	0.11	1.36
Max.	2.67	0.46	3.87	2.54	0.36	3.85
Mean	2.08	0.29	2.98	1.96	0.18	2.72
S.D.	0.08	0.02	0.14	0.08	0.02	0.20

Min.: Minimum, Max.: Maximum, S.D.: Standard Deviation

Chemical Analysis of the Soils

Chemical analyses of soil samples are given in Table 2. The organic matter of the soil samples ranged from 1.96 % to 9.86%. The organic matter content of the soils varies between very rich to poor. It has been reported that *Pistacia lentiscus* L. [9], *Inula viscosa* (L.) Aiton [9], *Capparis ovata* Desf. and *Capparis spinosa* L. [17], *Vitex agnus-castus* L. [9] prefer soils moderately rich and rich in organic matter content, while it has been observed that *Myrtus communis* L. [9], *Asphodelus aestivus* L. [18] and *Vicia sativa* L. [9] prefer in soils poorer in organic matter.

	Veg	getative pe	eriod	Generative period			
Locality	%N	%P	%К	%N	%P	%К	
1	0.40	0.21	1.95	0.62	0.35	2.45	
2	0.39	0.28	2.16	0.47	0.58	2.86	
3	0.41	0.24	1.92	0.46	0.37	2.24	
4	0.37	0.19	0.86	0.42	0.22	1.32	
5	0.62	0.11	1.94	1.12	0.46	2.23	
6	0.36	0.21	0.91	0.41	0.30	1.62	
7	0.42	0.99	1.50	0.43	1.42	1.87	
8	1.43	0.16	1.78	1.62	0.36	2.13	
9	0.72	0.86	0.21	0.81	1.24	0.33	
10	0.46	0.17	1.24	0.51	0.31	1.46	
11	0.87	0.08	0.19	1.23	0.41	0.52	
12	0.67	0.07	1.89	0.81	2.24	0.89	
Min.	0.36	0.07	0.19	0.42	0.22	0.33	
Max.	1.43	0.99	2.16	1.62	2.24	2.86	
Mean	0.597	0.29	1.37	0.739	0.54	1.73	
S.D.	0.089	0.08	0.19	0.123	0.12	0.23	

Table 4. Chemical analysis of the below- ground parts of the plant samples

Min.: Minimum, Max.: Maximum, S.D.: Standard Deviation

The nitrogen content of *C. alpinum* soils varies from 0.098%-0.493% in the vegetative period and 0.063%-0.432% in the generative period. In this results, *C. alpinum* prefers rich nitrogenous soils both vegetative and generative periods. It has been reported by various researchers that plants such as *Cistus creticus* L. and *Cistus salviifolius* L. [3], *Vitex agnus-castus* L. [9], *Capparis spinosa* L. and *C. ovata* Desf. [17], *Pancratium maritimum* L. [14] are generally prefer rich nitrogenous soils. The phosphorus concentration was 0.46-9.07 ppm in vegetative period and 0.23-7.16 ppm in the generative period. *C.alpinum* grows on all kinds of soils according to phosphorus concentration both vegetative and generative period and 61.26-694.0 ppm in the generative period. Similar to the phosphorus concentration, this species grows on all kinds of soils according to potassium concentration both vegetative periods. As shown in Table 2, the N, P and K contents of soil in vegetative period is higher than the N,P and K contents of soil in generative period. This is an expected situation. Because, in generative period, this species takes of these elements and completes to development.

Chemical Analysis of the Above- and Below-Ground Parts of the Plants

The results of the chemical analysis of the above-ground parts of the plant samples are presented in Table 3. According to Table 3, the nitrogen concentration of the above-ground parts of the plant samples was found to be 1.70%-2.67% in the vegetative and 1.62%-2.54% in the generative period. The phosphorus content of the above-ground parts of the plant samples from 0.21%-0.46% in the vegetative period and 0.11%-0.36% in the generative period. On the other hand, the potassium concentration of the above-ground parts of the plant samples was found to be 2.16%-3.87% in the vegetative period and 1.36%-3.85% in the generative period.

The results of the chemical analysis of the below-ground parts of the plant samples are presented in Table 4. The nitrogen concentration of the below-ground parts of the plant samples was found to be 0.36%-1.43% in the vegetative and 0.42%-1.62% in the generative period. The phosphorus content of the below-ground parts of the plant samples from 0.07%-0.99% in the vegetative period and 0.22%-2.24% in the generative period. On the other hand, the potassium concentration of the below-ground parts of the plant samples was found to be 0.19%-2.16% in the vegetative period and 0.33%-2.86% in the generative period.

The nitrogen, phosphorus and potassium concentrations are within normal limits for each growth period. It was observed that the nitrogen, phosphorus and potassium concentrations are higher of the above-ground parts of the plant samples in vegetative period, while the nitrogen, phosphorus and potassium concentrations are lower of the above-ground parts of the plant samples in generative period.

In contrast, the nitrogen, phosphorus and potassium concentrations are lower of the below-ground parts of the plant samples in vegetative period, while the nitrogen, phosphorus and potassium concentrations are higher of the below-ground parts of the plant samples in generative period. This situation can be explained by the intensive physiological activities in the above-ground parts in the vegetative period and by the transportation of elements to the above-ground parts. In generative period, the above-ground parts of the plant samples takes of these elements and completes to their development. The elements are transported to below-ground parts for the plant's survival until the next vegetation period. So, the nitrogen, phosphorus and potassium concentrations from below-ground parts of the plant samples is increased in generative period. Similar results have been observed in some studies such as *Iris pseudacorus* L. [10], *Asphodelus aestivus* Brot. [18], *Leucojium aestivum* L. [15], *Galanthus rizehensis* Stern. [16] and *Pancratium maritimum* L. [14].

Statistical Analysis

Interrelation between the nitrogen, phosphorus and potassium contents of C. alpinum soils and the nitrogen, phosphorus and potassium contents from above and below ground parts of the plants samples in vegetative and generative periods are studied statistically. The results of the chemical statistically analysis shows that a positive correlation exisits between soil phosphorus and plant phosphorus of below-ground parts in generative period (r: 0.6670) (Fig-2), soil phosphorus and plant phosphorus of above-ground parts in vegetative period (r: 0.4808) (Fig-3), soil potassium and plant phosphorus of above-ground parts in generative period (r: 0.5883) (Fig-4), soil phosphorus and plant nitrogen of below-ground parts in vegetative period (r: 0.4560) (Fig-5), soil nitrogen and plant potassium of below-ground parts in generative period (r: 0.4202) (Fig-6), soil potassium and plant potassium of below-ground parts in generative period (r: 0.6491) (Fig-7) and soil potassium and plant potassium of below-ground parts in vegetative period (r: 0.5823) (Fig-8) in C. alpinum. The highest positive correlation is observed between soil phosphorus and plant phosphorus of below-ground parts in generative period (r: 0.6670). while the lowest positive correlation is observed between soil nitrogen and plant potassium of below-ground parts in generative period (r: 0.4202). In C. alpinum, a negative correlation between soil nitrogen and plant phosphorus of below-ground parts in generative period (r: 0.3404) (Fig-9), soil nitrogen and plant nitrogen of below-ground parts in generative period (r: 0.4138) (Fig-10), soil nitrogen and plant nitrogen of below-ground parts in vegetative period (r: 0.4250) (Fig-11), soil phosphorus and plant potassium of below-ground parts in generative period (r: 0.5569) (Fig-12), soil potassium and plant potassium of above-ground parts in generative period (r: 0.4106) (Fig-13) is found. The highest negative correlation is observed between soil phosphorus and plant potassium of below-ground parts in generative period (r: 0.5569), while the lowest negative correlation is observed between soil nitrogen and plant phosphorus of below-ground parts in generative period (r: 0.3404). Neither a negative nor a positive relation was found in the other analysis data.

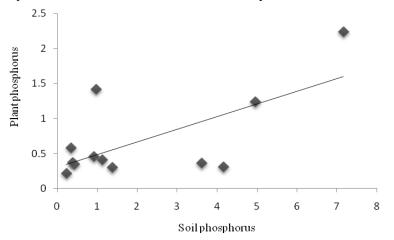


Figure 2. Regression analysis graph of soil phosphorus and plant phosphorus of below ground parts in generative period



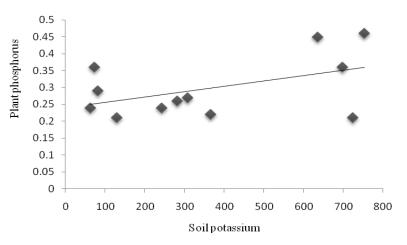


Figure 3. Regression analysis graph of soil phosphorus and plant phosphorus of above-ground parts in vegetative period

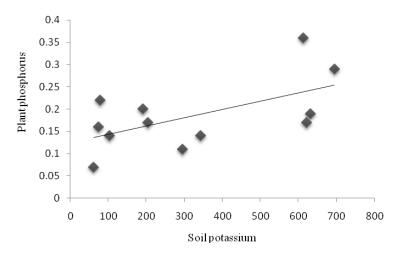


Figure 4. Regression analysis graph of soil potassium and plant phosphorus of above-ground parts in generative period

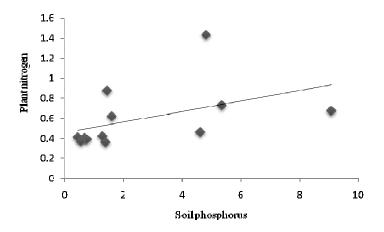


Figure 5. Regression analysis graph of soil phosphorus and plant nitrogen of below-ground parts in vegetative period

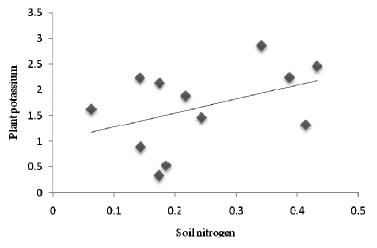


Figure 6. Regression analysis graph of soil nitrogen and plant potassium of below-ground parts in generative period

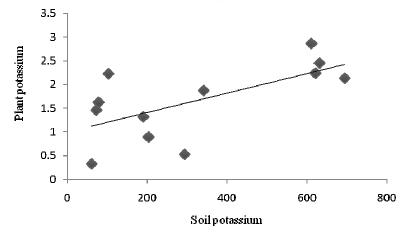


Figure 7. Regression analysis graph of soil potassium and plant potassium of below-ground parts in generative period

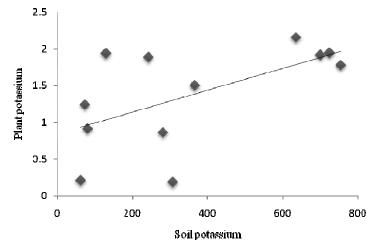


Figure 8. Regression analysis graph of soil potassium and plant potassium of below-ground parts in vegetative period



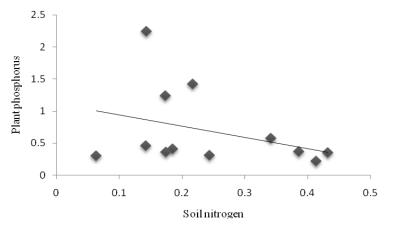


Figure 9. Regression analysis graph of soil nitrogen and plant phosphorus of below-ground parts in generative period

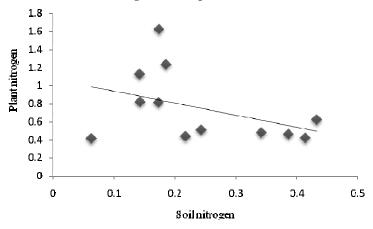


Figure 10. Regression analysis graph of soil nitrogen and plant nitrogen of below-ground parts in generative period

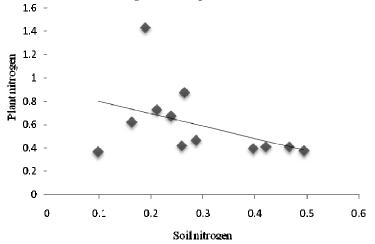


Figure 11. Regression analysis graph of soil nitrogen and plant nitrogen of below-ground parts in vegetative period

International Journal of Plant, Animal and Environmental Sciences Available online at www.ijpaes.com Page: 157

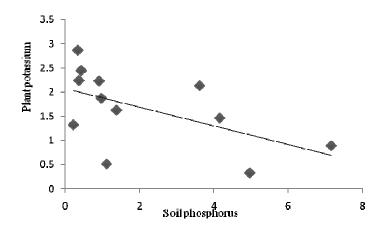


Figure 12. Regression analysis graph of soil phosphorus and plant potassium of below-ground parts in generative period

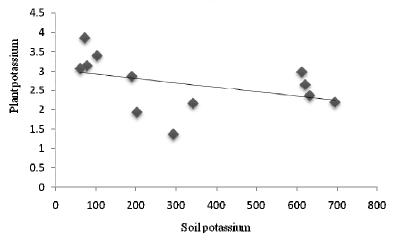


Figure 13. Regression analysis graph of soil potassium and plant potassium of above-ground parts in generative period

REFERENCES

- [1] Allen S E, Grimshaw H M, Parkinson J A, Quarmby C and Roberts J D. 1976. Chemical Analysis. In: Chapman S B (ed), Methods in Plant Ecology, Blackwell Scientific Publications, Oxford, 411-466.
- [2] Anderberg A A, Trift I and Källersjö M. 2000. Phylogeny of *Cyclamen* L. (Primulaceae): Evidence from Morphology and Sequence Data from The Internal Transcribed Spacers of Nuclear Ribosomal DNA. Plant Systematics and Evolution, 220: 147–160.
- [3] Başlar S, Doğan Y and Mert H H. 2002. A Study on the Soil-Plant Interactions of Some *Cistus* L. Species Distributed in West Anatolia, Turkish Journal of Botany, 26: 149-159.
- [4] Bayraklı F. 1987. Toprak ve Bitki Analizleri, Ondokuz Mayıs Üniversitesi, Ziraat Fakültesi Yayınları, No: 17, Samsun (Turkey).
- [5] Bürün B. and Şahin O. 2009. In vitro and in vivo germination of *Cyclamen alpinum* seeds. Turkish Journal of Botany, 33: 277-283.
- [6] Davis P H. 1965. Flora of Turkey and the East Aegean Islands, Vol. 1, Edinburg University Press, Edinburg.

- [7] Davis P H. 1978. Flora of Turkey and the East Aegean Islands, Vol. 6, Edinburgh University Press, Edinburgh, Pp. 128-135.
- [8] Doğan Y. 2001. A Study on the Autecology of *Reseda lutea* L. (Resedaceae) Distributed in Western Anatolia, Turkish Journal of Botany, 25: 137-148.
- [9] Doğan Y and Mert H H. 1998. An Autecological Study on the *Vitex agnus-castus* L. (Verbenaceae) Distributed in West Anatolia, Turkish Journal of Botany, 22: 327-334.
- [10] Engin A, Kandemir N, Şenel G and Özkan M. 1998. An Autecological Study on Iris pseudacorus L. (Iridaceae), Turkish Journal of Botany, 22: 335-340.
- [11] Güner, A, Özhatay N, Ekim T and Başer K H C. 2000. Flora of Turkey and the East Aegean Islands, Vol. 11, Edinburgh University Press, Edinburgh, 184 p.
- [12] Kaçar B. 1984. Bitki ve Toprağın Kimyasal Analizleri II. Ankara Üniversitesi, Ziraat Fakültesi Yayınları, 55-59.
- [13] Källersjö M, Gerquist G and Anderberg A A. 2000. Generic Realigment in Primuloid Families of the Ericales s.l.: A Phylogenetic Analysis Based on DNA Sequences From Three Chloroplast Genes and Morphology. American Journal of Botany, 87(9): 1325–1341.
- [14] Kılınç M and Yüksel Ş. 1995. *Pancratium maritimum* L. (Amaryllidaceae) Üzerinde Morfolojik, Anatomik ve Ekolojik Bir Araştırma. Turkish Journal of Botany, 19: 309-320.
- [15] Kutbay H G and Kılınç M. 1993. Leucojum aestivum L. (Amaryllidaceae) üzerinde otekolojik bir çalısma, Doğa Turkish Journal of Botany, 17: 1-4.
- [16] Kutbay H G and Kılınç M. 1995. *Galanthus rizehensis* Stern (Amaryllidacae) üzerinde otekolojik bir çalısma, Turkish Journal of Botany,19(2): 235-240.
- [17] Özdemir F and Öztürk M. 1996. Batı Anadolu'da Yayılıs Gösteren *Capparis* L. Türlerinin Bireysel Ekolojisi Üzerinde Araştırma. Turkish Journal of Botany, 20: 117-125.
- [18] Pirdal M. 1989. Asphodelus aestivus Brot'un otekolojisi üzerinde bir araştırma. Turkish Journal of Botany, 13: 89-101.
- [19] Taşkın G B, Vardareli N, Doğaç E, Mammadov R and Taşkın V. 2012. Genetic diversity of natural *Cyclamen alpinum* populations. Turkish Journal of Biology, 36: 413-422.
- [20] Yesson C and Culham C. 2006. A phytoclimatic study of Cyclamen. BMC Evolutionary Biology, 6:72.
- [21] Yesson C, Toomey N H and Culham A. 2009. *Cyclamen*: time, sea and speciation biogeography using a temporally calibrated phylogeny. Journal of Biogeography, 36: 1234–1252.
- [22] Zeybek N and Zeybek U. 1994. Farmasötik Botanik, Ege Üniversitesi, Eczacılık Fakültesi Yayınları, No:2, Bornova-İzmir (Turkey).

International Journal of Plant, Animal and Environmental Sciences Available online at www.ijpaes.com Page: 159