# INTERNATIONAL JOURNAL OF PLANT, ANIMAL AND ENVIRONMENTAL SCIENCES

Volume-4, Issue-2, April-June-2014

Copyrights@2014

ISSN 2231-4490 Coden : IJPAES www.ijpaes.com

Received: 07<sup>th</sup> Feb-2014

Revised: 11<sup>th</sup> March-2014

Accepted: 15<sup>th</sup> March-2014 Research article

## ENHANCING THE VASE LIFE OF TULIP (*TULIPA GESNERIANA* L.) USING VARIOUS PULSING SOLUTIONS OF HUMIC ACID AND NPK

Ahmad Ali\*, Shoaib-ur-Rehman\*, Rashid Hussain\*, Sajjad Raza\*\*, Mubeen Sarwar\*, Ajmal Bashir\* and Muhammad Abdulsalam Khan\*

\*Institute of Horticultural Sciences, University of Agriculture, Faisalabad (38040) Pakistan \*\* Institute of Soil & Environmental Sciences, University of Agriculture, Faisalabad (38040) Pakistan

#### Corresponding author's e-mail\*: ahmadhort87@gmail.com

**ABSTRACT:** The aim of this experiment was to investigate the effect of various humic acid concentrations and NPK levels for vase life response of Tulip (*Tulipa gesneriana* L.) cv. Triumph. The data was statistically analysed by using complete randomized design (CRD) in three replications and observations were recorded at two intervals (I<sup>st</sup> at: 5 days,  $2^{nd}$  at: 10 days). Three concentrations of humic acid (25, 50, and 75 ml/l) along with NPK dose was applied which were compared with control. The statistical results revealed that all measured traits increased with increase in humic acid concentration and treatment combination of humic acid (HA) and NPK produced a significant difference in post harvest attributes than a single application. The highest values for quality parameters like scape length (30.95 cm and 34.12 cm), tepal diameter (10.34 mm and 11.89 mm), water uptake (66.95cm<sup>3</sup> and 62.87cm<sup>3</sup>), fresh weight (33.21g and 38.32g) and minimum stem curvature percentage (17.23% and 19%) were observed in T<sub>5</sub> (75 ml/l humic acid + 10 g/l NPK) as compared to control (T<sub>0</sub>=distilled water) at two intervals. Concerning the influence of humic acid and NPK for vase life, T<sub>5</sub> also had a superior effect on days for vase life (18.70 days) as compared to other treatments. **Keywords:** Flower vase life, Flower quality, Vase solutions, Humic acid, NPK, Tulip.

#### **INTRODUCTION**

The tulip (Tulipa gesneriana L.) is an important ornamental bulbous plant which belongs to the family, Liliaceae. It is one of the most popular spring of all time having curvaceous and colorful flowers which widely cultivated as a perennial throughout the world [34]. As ranked one of the third most popular cut flowers world-wide next to Rose and Chrysanthemum, the largest area under any true bulb crop in the world is that of *Tulipa*, followed by *Narcissus*, Iris, Hyacinthus and Lilium [32]. Floriculture is an important component of horticulture in which cut flowers are precious products of this field. Tulip not only plays an important role in the florist trade, but also performs well in the garden as a bedding plant. Their consumption has increased in most of spiritual and traditional events like Christmas, Valentine, Mother's Day and Happy New Year festivities [37]. Prolonged vase life is one of the most important factors for quality of cut flowers. Maintaining good quality of cut flowers and extending the vase life, are considered important and practical for having acceptable products for the markets. But the Tulip has short vase life and bent neck and flower senescence are the major problems that reduce their post harvest significance. Being an ethylene sensitive cut flower, petal senescence in tulips is responsible for a reduction in the quality and vase life of the flowers [10]. Such changes have a major negative impact upon its marketing value. The senescence after cutting generally has been attributed mainly due to ethylene production. This presence of ethylene leads to flower degradation in terms of flower senescence, chlorosis, loss of bright color and shortening of petals life [16]. Postharvest senescence is a major limitation to the marketing of many species of cut flowers and considerable effort has been devoted to developing postharvest treatments to maintain the aesthetic value and also extend the marketing period. The addition of these chemical holding solutions is recommended to prolong the vase life of cut flowers. All holding solutions usually contain two ingredients namely, sugar and germicides. The sugars provide a respiratory substrate, while the germicides control bacterial growth and prevent plugging of the conducting tissues [25] and [38]. Along with preservative solutions, humic acid and NPK supplements improved petal color, increased bud opening, strengthened pedicels, and extended overall inflorescence longevity by up to 8 days. Miscellaneous evidence has demonstrated that humic acid plays an important regulatory role in multiple plant

#### Ahmad Ali et al

# Copyrights@2014 IJPAES ISSN 2231-4490

physiological processes as a plant growth regulator and delays the process of senescence in flowers [26]. For examples, Vase life for up to 10 days and petal protein contents (32.76%) in Chrysanthemum (*Dendranthema grandiflorum*) flower was improved with respect to control when humic acid was applied with another compound [33]. In another experiment, [19] claimed that Humic acid has an active ingredient to extend the postharvest process. Humic acid with the concentration of 50ml/l involved in extension of vase life (17 days), reduced stem curvature phenomenon (49%) and increase fresh flower weight (4.96%) in Gerbera (*Gerbera jamesonii L.*). Mineral fertilizers (NPK) were also played an important role in the improvement of vase life characteristics in ornamental Amaryllis flower [24]. NPK fertilizers have a remarkable contribution in the extension of the postharvest life of cut flowers. Nitrogen and phosphorous are essential elements for post harvest growth [6]. Mentioned in various studies in which numerous researchers summarized that NPK are the nutritional macro elements which have an imperative role in vigorous growth, yield and quality of the flower. [20]; [13]; [29]. By keeping in view, the significance and importance of Tulip, this paper aimed to increase the post harvest life and other quality related characters of Tulip by application of different concentrations of humic acid and NPK.

## MATERIALS AND METHODS

This experiment was carried out at Post-Harvest Lab of Floriculture, Institute of Horticultural Sciences, University of Agriculture, Faisalabad, Pakistan during 2011-2012 to prolong the vase-life of Tulip (*Tulipa gesneriana L.*) cv. Triumph through use of humic and NPK solution as a floral preservative. A complete randomized design (CRD) was applied with different levels of Humic acid (25, 50, and 75 ml<sup>-1</sup>) and two levels of NPK (50 and 10g/l) in 3 replications (Table 1). Distilled water was used for the control. Data regarding scape length, stem curvature %, tepal diameter, water uptake, fresh weight and flower vase life were recorded at five and ten day interval. Approximately 175 tulip bulbs were grown in a greenhouse condition in late November and harvested from February to March at when half flower bud was to be opened. Observations for vase life attributes were recorded days taken for tepal wilting, drooping of flower heads and the total quantity of solution absorbed by the flower. The flowers were harvested early in the morning and were immediately shifted to Post harvest lab and then placed in water for pre-cooling for 2 hours to remove the effect of high field heat. The stalks were cut again prior to placing them in holding solution to study the keeping quality. About 25 cm long stalks length prepared for placing into holding solution. The flowers were then placed in different combinations of Humic acid and NPK vase solution. The tubes were kept at room temperature ( $26\pm2^{\circ}C$ ), RH of 60-65% and 24 hrs light with fluorescent lamps to complete vase life.

Treatments	Description		
$T_0$	Control (Distilled water)		
$T_1$	25 ml/l Humic acid		
$T_2$	50 g/l NPK		
$T_3$	25 ml/l Humic acid + 10 g/l NPK		
$T_4$	50 ml/l Humic acid + 10 g/l NPK		
T <sub>5</sub>	75 ml/l Humic acid + 10 g/l NPK		

# Experimental design and Statistical Analysis

The experiment was arranged with a Complete Randomized Design (CRD) with 6 treatments. The data regarding all postharvest parameters were investigated statistically by performing analysis of variance techniques [35]. In case of significant treatment effects, comparison of means were separated by using LSD test (P=0.05).

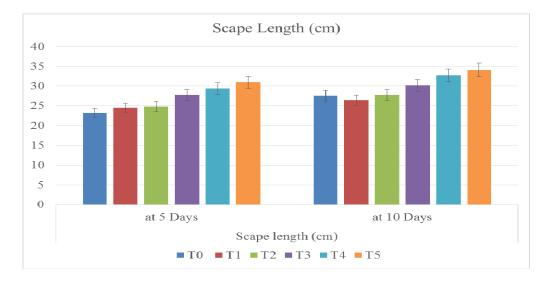
# **RESULTS AND DISCUSSION**

# Role of humic acid and NPK in Scape length (cm)

Scape length is an important parameter which determines the market value of cut tulip. Statistical analysis of data in Table 2 regarding scape length showed significant difference among different treatment means. Scape length was observed at 2 intervals (I<sup>st</sup> at: 5 days, 2<sup>nd</sup> at: 10 days). These results revealed that stalk length was increased with the increase in humic acid concentration that advocated the significance of humic acid. Highest scape length (30.95 and 34.12 cm) was noticed in T<sub>5</sub> (75 ml/l Humic acid + 10 g/l NPK) while the least scape length (23.12 cm and 27.54 cm) was measured in T<sub>0</sub> control where flowers were placed in distilled water. This may be due to improvement of plant growth in terms of scape elongation by hormone like activity of Humic acid (HA) which improved tissue water status which are the prerequisite for normal metabolism and growth. These results are in harmony with those of [36] who reported the significant effect of different levels of HA on stem length improvement.

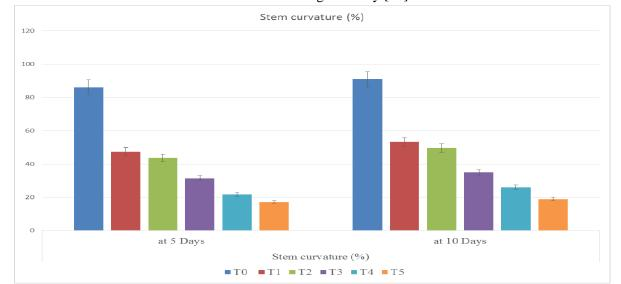
#### Ahmad Ali et al

This is well documented by many other researchers ; they reported that plant height and stalk length increased in different bedding plants when humic acid applied with 50, 75, 100 and 150 ml/l concentration [4] and [5]. The increase in stalk length might be due to the availability of nutrition to the plant. [28] observed that combined NPK applications may elevate the nitrogen, potassium and phosphorus contents and the increase in stalk length might be due to elevated levels of macronutrients which have a positive effect on floral characteristics.



#### Role of humic acid and NPK in Stem curvature (%)

Data concerning the stem curvature (%) as affected by humic acid & NPK concentration are presented in Table 2 and the results revealed significant differences among treatments. The stem curvature % was reduced by increasing the humic acid dose when observation was recorded at 2 intervals ( $I^{st}$  at: 5 days,  $2^{nd}$  at: 10 days). A minimum reduction in stem curvature phenomenon examined in T<sub>5</sub> which was 17.23% and 19% as compared to all other treatment. Control treatment (T<sub>0</sub>= distilled water) did not participate effectively in stem curvature reduction and maximum damage percentage (86.15% and 91%) was examined at two intervals. Meanwhile, combine dose of humic and NPK played remarkable role in delaying the senescence process than a single application. Scape curvature percentages in cut flowers are mainly associated with low water potential. Presence of bacteria in the vase water of cut *Tulipa gesneriana* flowers resulted in an increase in scape curvature depending on the concentration of bacteria in the water, which block the xylem conduits, resulting in low turgor but the chance of bent scapes reduced when the vase solution contain HA ingredients which act as an antibacterial compounds and prolong the vase life attributes [27]. Our results are accorded with finding of [15] who reported that salicylic acid significantly decreased bacterial population in the preservative solution and reduced stem curvature in Gerbera cut flower. Application of humic acid increases calcium accumulation in the stem of Gerbera and then vase life increased and stem bent reduced significantly [37].



International Journal of Plant, Animal and Environmental Sciences Available online at <u>www.ijpaes.com</u>

Page: 195

#### Ahmad Ali et al

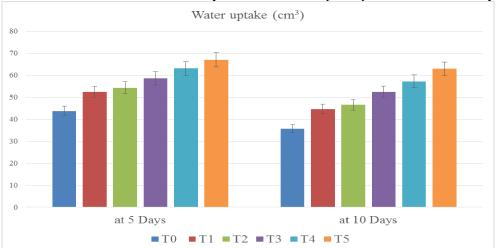
## Role of humic acid and NPK in fresh weight increase (g)

Data regarding fresh weight of flowers as influenced by different humic acid and NPK concentration are presented in Table 2 and the results revealed significant difference among treatments. The combination of HA and NPK levels obviously increased the fresh flower weight, when compared with a single application. Maximum fresh weight of flower was observed in  $T_5$  (75 ml/l Humic acid + 10 g/l NPK) which was 33.21g and 38.32g recorded at 2 intervals (I<sup>st</sup> at: 5 days, 2<sup>nd</sup> at: 10 days) respectively. Least fresh flower weight (21.45g and 25.25g) was obtained based on 5 and 10 days duration in plants supplied with distilled water (control). Increment in fresh weight is directly proportional to HA and NPK concentrations, this is the significance of humic acid and macronutrient which have apparently a vital role in the blooming rate and fresh weight; our results are consistent with the findings of [3]. A similar response was observed for fresh weight of a flower with the best results by higher HA concentrations, which confirmed the positive effect on reproductive growth of carnation cut flowers [17]. Highest relative fresh mass content in cut Alstroemeria was obtained with higher concentrations of humic acid (100 ppm) which reported by [8] Maximum fresh flower weight (284.69 g) obtained @ 2000 mgl<sup>-1</sup> humic acid treatment in marigold (*Calendula officinalis L*.) flower [23]. Humic acid has a "direct action" on plant metabolic mechanism and findings claimed that HA has beneficial & hormonal effects on the food uptake by plants and is particularly important to the transportation and availability of micronutrients and consequently increase mass production in Gerbera cut flower [3] and [27].



## Role of humic acid and NPK in water uptake (cm<sup>3</sup>)

Data obtained for water uptake (cm<sup>3</sup>) was subjected to statistical analysis and the results were found to be significant. The highest water uptake value was recorded in T<sub>5</sub> holding solution in the range of 66.95- 62.87 cm<sup>3</sup> followed by T<sub>4</sub> (63.10-57.25 cm<sup>3</sup>), T<sub>3</sub> (58.67-52.47 cm<sup>3</sup>), T<sub>2</sub> (54.31-46.54 cm<sup>3</sup>) and T<sub>I</sub> (52.34- 44.70 cm<sup>3</sup>) while minimum values were observed in control treatment which were 43.74-35.80 cm<sup>3</sup> at two intervals (I<sup>st</sup> at: 5 days, 2<sup>nd</sup> at: 10 days) respectively. These results are harmonious with the findings of [19] who found that water uptake by plant significantly increased by the addition of inputs in *Polianthus tuberosa* cv. Double. Same results was painted by [9] who demonstrated that the application Calcium based humic substances effectively increased water uptake process in Oriental lily flower.



International Journal of Plant, Animal and Environmental Sciences Available online at <u>www.ijpaes.com</u>

Page: 196

#### Role of humic acid and NPK in tepal diameter (mm)

Data concerning tepal diameter (mm) as affected by humic acid & NPK concentration are presented in Table 2 and the results revealed significant differences among treatments. A progressive role of HA was determined in the enhancement of tepal diameter, which increased by increasing the HA concentration. The maximum tepal diameter was noticed in  $T_5$  holding solution in the range of 10.34-11.89 mm followed by  $T_4$  (9.39-10.51 mm),  $T_3$  (7.65-8.03 mm),  $T_2$  (7.00-7.33 mm) and  $T_1$  (6.06-6.64 mm) while the minimum tepal diameter was observed in the control treatment (Distilled water) which were 5.65-6.28 mm at two intervals (I<sup>st</sup> at: 5 days, 2<sup>nd</sup> at: 10 days) respectively. The increase in flower bud diameter and flower opening is due to the addition of vase solution which consists of biocides reagent accelerated the physiological process and improved tissue water status in normal metabolism and plant growth [30]. In marigold (*Tagetes erecta*, 'Double Eagle') growth, [1] suggested that the proper combination of fertilizers plays a vital role in the production of vigorous plants having maximum number of shoots and leaves, which have a positive impact on quality flower production and prolonged flowering period. Similar results have also been reported for blooming period, flower size, flower quality and other post harvest attribute as an influenced by macro nutrients [11]; [7] and [18].

Treatments		Scape length (cm)	Stem curvature (%)	Fresh weight (g)	Water uptake (cm <sup>3</sup> )	Tepal diameter (mm)	No. of Petals wilting
5 days Interval	T0	23.12 b	86.15 d	21.45 c	43.74 d	5.65 c	2.67 b
	<b>T1</b>	24.45 b	47.45 c	22.56 c	52.34 c	6.06 bc	2.12 b
	T2	24.78 b	43.67 c	24.89 bc	54.31 bc	7 b	2.32 b
	Т3	27.67 ab	31.41 bc	27.58 b	58.67 b	7.65 b	1.17 ab
	<b>T4</b>	29.34 a	21.78 b	29.43 ab	63.1 a	9.39 a	1.49 ab
	Т5	30.95 a	17.23 a	33.21 a	66.95 a	10.34 a	0.23 a
10 days Interval	TO	27.54 b	91 e	25.25 d	35.8 d	6.28 c	5.45 c
	<b>T1</b>	26.36 b	53.34 c	26.06 cd	44.7 c	6.64 c	5.78 с
	T2	27.69 b	49.65 bc	28.51 c	46.54 bc	7.33 b	4.89 bc
	Т3	30.11 ab	34.87 b	31.76 bc	52.43 b	8.03 b	3.34 b
	<b>T4</b>	32.75 a	26 ab	34.67 b	57.25 ab	10.51 a	2.56 ab
	T5	34.12 a	19 a	38.32 a	62.87 a	11.89 a	1.23 a

 Table 2: Effect of exogenous application of Humic acid and NPK on flower quality Tulip

#### Role of humic acid and NPK on vase life and reduction in petal senescence

More emphasis has been given towards flower quality in the cut flower industry and Vase life is an important attribute which is directly participating in commercial marketing and economic aspect for flower genotype. This study revealed that combine application of HA and NPK played magnificent role in delayed the senescence process, strengthen to prolong the post harvest life of cut tulips. Results indicated that maximum vase life (11.70 days) was achieved when fed the plants with 75 ml/l Humic acid + 10 g/l NPK as marked with  $T_5$ . And those plants which received the dose in the form of  $T_4$ ,  $T_3$ ,  $T_2$  and  $T_1$  statistically extended the vase life for 10.83, 10.12, 8.45 and 8.17 days respectively. Least vase life (6.31 days) was observed in  $T_0$  treatment which comprised with distilled water only and all observations recorded at two intervals ( $I^{st}$  at: 5 days,  $2^{nd}$  at: 10 days). Ethylene is a plant hormone which causes the flower senescence and premature wilting and drooping of flowers. If flowers are treated with energetic vase solutions and proper supplements, Cut flower life and longevity will be improved without any barrier. So HA and NPK had the preservative role in the vase life increased up to 15 days with superior effect of 50ml/l humic acid level in different cultivars of Gerbera cut flower. Same vase life objectives were achieved by [22] in the different pulsing treatment of organic based HA in bedding plants. Humic acid and NPK are the substances which have auxin- like activity enhanced nutrient uptake which may be responsible for the good floral growth and vase life [21; [12]; [14] and [31].

e of enogenous appreation of frame acta and fit if the				
Treatments	Vase life (Days)			
TO	6.31d			
T1	8.17c			
T2	8.45c			
T3	10.12ab			
T4	10.83ab			
T5	11.70a			

Table 3: Effect of exogenous application of Humic acid and NPK vase life of cut Tulip



Observed flower bud diameter

**Observed stalk length** 



Figure-1: Some Post harvest activities in lab.

## CONCLUSION

On the basis of above mentioned results, it can be concluded that humic acid and NPK are excellent preservative solutions which have the significant post harvest effect for cut flowers. This study declares that humic substances played a major role in plant physiological process and possess auxin-like hormonal activity being an integral part of reproductive growth. Application of HA in combination with NPK nutrients improved the post harvest life of cut tulip flowers. Pulsing treatment with a high concentration of HA (75 ml<sup>-1</sup>) with 10 gram macro nutrients enhanced the scape length, fresh weight, bud diameter, flower longevity and vase life attributes as compared to control one. Furthermore, flower senescence and premature wilting have also been reduced significantly.

#### REFERENCES

- Ahmad, I., M. Asif, A. Amjad and S. Ahmad. 2011. Fertilization enhances growth, yield, and xanthophyll contents of marigold. Turk. J. Agric. For. 35: 641-648.
- [2] Ali, N., K. Mohsen, B. Mesbah, Y. P. Xia, A. C. Luo and E. Nemat-allah. 2008. Effect of Humic Acid on Plant Growth, Nutrient Uptake, and Postharvest Life of Gerbra. J. Plant Nutr. 31: 2155-2167.
- [3] Ansari, S., E. Hadavi, M. Salehi and P. Moradi, 2011. Application of micro organisms compared with nanoparticles of silver, humic acid and gibberellic acid on vase life of cut gerbera Good Timing. Journal of Ornamental and Horticultural Plants. 1(1): 27-33.
- [4] Arancon, N. Q., S. Lee, C. A. Edwards and R. Atiyeh. 2003. Effect of humic acids derived from cattle, food and paper-waste vermicompost on growth of green house plants. Pedobiologia. 47: 741-744.
- [5] Atiyeh, R. M., C.A. Edwards, J. D. Metzger, S. Lee, N. Q. Arancon. 2002. The influence of humic acids derived from earthwormprocessed organic wastes on plant growth, Bioresour. Technol. 84: 7–14.
- [6] Banker, G. J., S. D. Mukhopadhyay and F. I Arina. 1980. Varietal trial on tuberose (*Polianthes tuberosa L.*). J. Indian Hort, 28 (4): 150-151.
- [7] Chadaha, A.S.S., S.V.S. Rathore and R.K Genesh. 1999. Influence of N and P fertilization and ascorbic acid on growth and flowering of African marigold. South Indian Horticulture. 47: 342-346.
- [8] Chamani, E., B. Esmaeilpour, Y. Poorbeiramihir, H. Malekilajayer and A. Saadati. 2012. Investigation the effects of thidiazouron and humic acid on postharvest life of cut *Alstroemeria aurantifolia* cv. "Konyambe". Journal of Horticulture Science (Agricultural Sciences and Technology). 26(2): 147-152.
- [9] Chang, Le., Y. Wu, W. Xu, A. Nikbakht and Y. Xia. 2012. Effects of calcium and humic acid treatment on the growth and nutrient uptake of Oriental lily. African Journal of Biotechnology. 11(9): 2218-2222.
- [10] Collier, D. E. 1997. Changes in respiration, protein and carbohydrates of tulip tepals and Alstromeria petals during development. J. Plant Physiol. 150:446–451.
- [11] EI-Saeid, H. M., M.S. Hussein, S.E. EI-Sherbeny and E.A. Omer 1996. Effect of nitrogen on yield and active constituents of Tagetes patula. Egyptian. J. Hort. 23: 101-102.
- [12] Evans, M. R. and G. Li. 2003. Effect of humic acids on growth of annual ornamental seedling plugs. Hort. Tech. 13: 4-9.
- [13] Go Pal Krishnan. M., Sadawarte, K. T., V.K. Mahorkar., B. J. Jadhao and V. J. Golliwar. 1995. Effect of N.P and K on the quality of (*Polianthes tuberosa L.*) cv, Single. Soil and crops Journal. 2:148-150.
- [14] Hagag, L. F., M. F. M. Shahin and M. M. M. El-Migeed. 2011. Effect of NPK and Humic Substance Applications on Vegetative Growth of Egazy Olive Seedlings. American-Eurasian J. Agric. & Environ. Sci. 11 (6): 807-811.
- [15] Jamshidi, M., E. Hadavi and R. Naderi. 2012. Effects of salicylic acid and malic acid on vase life and bacterial and yeast populations of preservative solution in cut Gerbera flowers. International Journal of Agric. Science. 2(8): 671-674.
- [16] Jiang, W.B., Q. Sheng, X.J. Zhou, M.J. Zhang and X.J. Liu. 2002. Regulation of detached coriander Leaf senescence by 1-methyalcyclopropene and ethylene. Postharvest. Biol. Tehnol. 26: 339-345.
- [17] Kazemi, M., E. Hadavi and J. Hekmati. 2011. Role of salicylic acid in decreases of membrane senescence in cut carnation flowers. American Journal of Plant Physiology. 6(2): 106-112.
- [18] Khan, G.A., M. Sajid, M. Zubair and Noor-ul-Amin. 2007. Response of *Dahlia pinnata* to different levels of nitrogen alone and in combination with constant doses of phosphorus and potassium. Sarhad Journal of Agriculture. 23: 571-576.
- [19] Khenizy, S. A. M., A. Zaky and M. E. Yasser. 2013. Effect of Humic Acid on Vase Life of Gerbera Flowers After Cutting. Journal of Horticultural Science & Ornamental Plants 5 (2): 127-136.
- [20] Kishore, G. R., T. F. Singh and P.V. Kartik. 2006. Effect of N.P.K. fertilization on vegetative growth of tuberose (*Polianthes tuberosa L*) cv. Single. Plant Archives. 6(1): 377-378.
- [21] Kulikova, N. A., I. V. Perminova1, G. A. Badun, M. G. Chernysheva, O. V. Koroleva and E. A. Tsvetkova. (2010b). Estimation of Uptake of Humic Substances from Different Sources by *Escherichia coli* Cells under Optimum and Salt Stress Conditions by Use of Tritium-Labeled Humic Materials. Appl. Environ. Microbiol. 76: 6223-6230.
- [22] Kumar, J., M. Amin and P.V. Singh. 2003. Effect of humic acid and NPK sprays on Apricot. J. plant. Nutrition. 21: 63: 73.
- [23] Mohammadipour, E., A. Golchin, J. Mohammadi, N. Negahdar and M. Zarchini. 2012. Improvement Fresh Weight and Aerial Part Yield of Marigold (*Calendula officinalis L.*) by Humic Acid. Annals of Biological Research. 3 (11): 5178-5180.

- [24] Naggar, A. H and A. B. Nasharty. 2009. Effect of Growing Media and Mineral Fertilization on Growth, Flowering, Bulbs Productivity and Chemical Constituents of *Hippeastrum vittatum*, Herb. American-Eurasian J. Agric. & Environ. Sci. 6 (3): 360-37.
- [25] Nair, S. A., V. Singh and T. Sharma. 2003. Effect of chemical preservatives on enhancing vase-life of gerbera flowers. Journal of Tropical Agriculture. 8: 41-56.
- [26] Nardi, S., D. Pizzeghello, A. Muscolo and A. Vianello. 2002. Physiological effects of humic substances on higher plants. Soil Biol. Biochem. 34:1527-1536.
- [27] Nikbakht, A., M. Kafi, M. Babalar, Y.P. Xia, A. Luo and N. Etemadi. 2008. Effect of humic acid on plant growth, nutrient uptake and postharvest life of Gerbera. Journal of Plant Nutrition. 31: 155-2167.
- [28] Padem, H. and R. Alan. 1995. The effect of foliar fertilizers on yield, chlorophyll and chemical content of lettuce (*Lactuca sativa L*.). Atatürk Univ. J. Agric. Fac. 26: 21–34.
- [29] Partiban, S., S. M. Khader and M. A. George. 1999. Effect of N and K on yield components and yield in tuberose *(polianthes tuberosa L)*. South India Horticulture. 39(6): 363-367.
- [30] Pizzeghello, D., G. Nicolini, S. Nardi 2001. Hormone-like activity of humic substances in Fagus sylvaticae forests. New Phytologist. 51: 647- 657.
- [31] Rajiv., K. and R. L. Misra. 2000. Response of gladiolus to nitrogen, phosphorus and potassium fertilization. J. Ornamt. Hortic. Indian Society of Ornamental Horticulture, New Delhi, India, 6: 95-99.
- [32] Rees A.R. 1972. The growth of bulbs. Academic Press London. UK.
- [33] Samiee1, M., M. Zarchini, S. H. Vand and D. Hashemabadi. 2013. Improvement vase life, protein content and postharvest quality of *Dendranthema grandiflorum L*. cv white by Artemisia oil. Annals of Biological Research. 4 (3):127-129.
- [34] Schneider, V.B. 1991. The comparison between Italian and Dutch floriculture, technical and economical aspects. Acta Hort. 295: 121-138.
- [35] Steel, R.G.D., J.H. Torrie and D.A. Dicky. 1997. Principles and Procedures of Statistics. A Biometric Approach, 3rd ed. McGraw Hill Book Co., New York.
- [36] Turkman, O., A. Dursun, M. Turan and C. Erdinc. 2004. Calcium and humic acid effect seed germination, growth and nutrient content of tomato (*Lycopersicon esculantum L.*) seedling under saline soil condition. Acta. Agri. Scand. Sec. 54: 168-170.
- [37] Van Doorn, W.G. and Y.K.D. Witte. 1994. Effects of bacteria on scape bending in cut Gerbera jamesonii flowers. J. Amer. Soc. Hort. Sci. 119(3): 568-571.
- [38] Zencirkiran, M. 2010. Effect of 1-MCP (1- Methyl Cyclopropene) and STS (Silver thiosulphate) on vase life of carnation. Intenational journal of Agricultural research. 5(1):112-117.