Research and Reviews: Journal of Microbiology and Biotechnology

Microbial Fuel Cell: Design and Operation

Shaikh Jumma^{1*}, Dr Niranjan Patil¹, Rituja Pandhre²

¹ Department of Microbiology, Abasaheb Garware College, Savitribai Phule Pune University, Pune, India

²Department of Biotechnology, Modern College Shivajinagar, Savitribai Phule Pune University, Pune, India

Review Article

Received: 16/08/2016 Accepted: 18/08/2016 Published: DD/MM/YYYY

*For Correspondence

Department of Microbiology, Abasaheb Garware College, Savitribai Phule Pune University, Pune, India.

E-Mail: shaikh.sahil70@gmail.com

Keywords: Microbial fuel cell, design, operation.

The requests of energy on the planet proceed to quicken and this triggers the worldwide energy emergency and ecological Pollution. The dependence on fossil powers oil and gas is unsustainable as a result of its limited, exhausting supplies and effect on environment. Accordingly analysts are concentrating on option, renewable and carbon nonpartisan energy sources which are essential for natural and financial supportability. MFC is a bioreactor that proselytes concoction energy present in the natural or inorganic compound substrates to electrical energy through synergist responses of microorganisms. We infer that for further improvement of MFC innovation a more prominent spotlight on the comprehension of its parts, microbial procedures, components of confinements and plans of the development the in MFC frameworks is obligatory, keeping in mind the end goal to be streamlined and vast scale framework grew; with the goal that it will be practical and to expand power creation. This paper intended to survey on the present microbiology learning in power generation, the materials and techniques used to construct the innovation and the applications to MFC innovation likewise highlighted. The development and examination of MFCs require information of various experimental and engineering fields, going from microbiology and electrochemistry to materials and ecological designing

ABSTRACT

INTRODUCTION

Momentum Prediction for the worldwide energy has prompted hunt down exchange assets. The nonrenewable assets of energy are exhausting at a speedier rate in the present situation. Subsequently, there is the quest for high productive energy changes and approaches to use the other renewable energy sources. Energy units are a standout amongst the most critical subjects in the examination. The primary part of power device examination is to lessen the expense and disentangling execution conditions. As of late, specialists are attempting to discover the arrangement through biotechnology ^[1-3].

WORKING PRINCIPLE

Microbial fuel cells MFCs are devices that utilization microorganisms as the catalysts to oxidize natural and inorganic matter and create current ^[4-8]. Electrons delivered by the microscopic organisms from these substrates are exchanged to the anode negative terminal and stream to the cathode positive terminal connected by a conductive material containing a resistor, or worked under a heap i.e., delivering power that runs a gadget Figure 1. By tradition, positive current streams from the positive to Electrons can be exchanged to the anode by electron mediators or transports ^[6-8], by direct membrane layer related electron exchange ^[8], or by alleged nanowires ^[9-11] delivered by the microorganisms, or maybe by different up 'til now unfamiliar means. Substance goes between, for example, neutral red or anthraquinone-2, 6-disulfonate AQDS, can be added to the framework to permit power generation by microscopic organisms not able to generally utilize the cathode ^[12-18]. On the off chance that no exogenous mediators are added to the framework, the MFC is delegated a "mediator less" MFC despite the fact that

the component of electron exchange may not be known ^[18]. In many MFCs the electrons that achieve the cathode join with protons that diffuse from the anode through a separator and oxygen added from air; the subsequent item is water ^[12, 19-21]. Compound oxidizers, for example, ferricyanide or Mn IV, can likewise be utilized in spite of the fact that these must be supplanted or recovered 6, 18-20. On account of metal particles, for example, Mn that are decreased from Mn IV to Mn II, microscopic organisms can catalyze the reoxidation of the metal utilizing broke up oxygen 19, 20. Microbially catalyzed electron freedom at the anode and consequent electron utilization at the cathode, when both procedures are supportable, are the characterizing qualities of a MFC. Utilizing a conciliatory anode comprising of a chunk of Mg combination ^[22, 23] does not, for instance, qualify the framework as a MFC as no microscopic organisms are required for catalyzing the oxidation of the fuel. Frameworks that utilize proteins or catalyst not specifically delivered in situ by the microbes in a manageable way are considered here as enzymatic biofuel cells and are all around checked on somewhere else ^[24]. MFCs worked utilizing blended culture of microbes at present accomplishes generously more prominent power densities than those with immaculate culture of one type microbes ^[25-27].

In one late test, in any case, a MFC indicated high power era utilizing an unadulterated society, yet the same gadget was not tried utilizing adjusted blended societies and the cells were become remotely to the gadget ^[28-38]. Group examination of the microorganisms that exist in MFCs has so far uncovered incredible differences in structure ^[6, 39-42]. We accept, taking into account existing information, and new information from individual research facilities, that numerous new sorts of microscopic organisms will be found that are equipped for anodophilic electron exchange electron exchange to an anode or even interspecies electron exchange electrons moved between microbes in any structure. MFCs are being built utilizing an assortment of materials, and in constantly expanding differences of setups. These frameworks are worked under a scope of conditions that incorporate contrasts in temperature, pH, electron acceptor, terminal surface zones, reactor size, and operation time. Possibilities

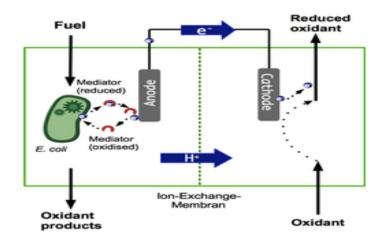


Figure 1: Working standards of a MFC Not to scale: A bacterium in the anode compartment exchanges electrons got from electron giver glucose to the anode cathode. This happens either through direct contact, nanowires, or portable electron transports little circles shows to the last layer related transport. While electron creation protons are likewise delivered in overabundance ^[44-46]. These protons relocate through the cations exchange film CEM into the cathode chamber. The electrons stream from the anode through an outer resistance or burden to the cathode where they respond with the last electron acceptor oxygen and protons ^[47].

MFC DESIGN AND OPERATION

There are fundamental parts of MFCs which are critical in developments. Electrodes, wirings, and salt bridge have a critical part. Salt bridge is supplanted with Proton exchange membrane in PEM power device ^[44-52]. Despite the fact that it improves the expense yet taking care of and the power production both get upgraded, in this manner expanding the convenience and productivity of the framework. Aside from that MFC can be design by many ways, but major designs are fall under three categories

- 1. Single chambered MFC
- 2. Double chambered MFC
- 3. Stacked MFC

Single chambered MFC

There are many design of single chambered MFC available and can be construct in different ways. Standard Single chambered MFC can be seen in the figure 2. In this design anode and cathode are not placed in different compartment. They are simple anode compartment where there is no definitive cathode compartment and may not contain proton exchange membranes as shown in Figure 2 ^[53-57]. Porous cathodes form one side of the wall of the cathode chamber utilizing oxygen from atmosphere and letting protons diffuse through them. They are straightforward anode compartment where there is no complete cathode compartment and may not contain PEM as appeared in Figure 2 ^[58-62]. Permeable cathodes structure one side wall of the cathode chamber using oxygen from air and letting protons diffuse through them. They are very easy to build up than the two MFC and in this manner have discovered broad use and research interests recently. The anodes are ordinary carbon terminals yet the cathodes are either permeable carbon cathodes or PEM reinforced with adaptable carbon fabric cathodes ^[63-69]. Cathodes are frequently secured with graphite in which electrolytes are poured in unfaltering style which carries on as catholytes and keep the layer and cathode from drying. In this manner water administration or better liquid administration is a critical issue in such single chambered energy components ^[70-72]

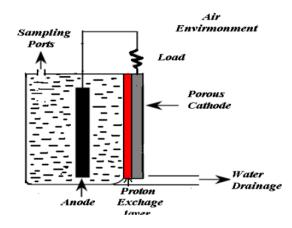


Figure 2. Single chamber MFC: In this model both anode and cathode electrode are fixed into the same chamber and connected by external wire.

Double chambered MFC

To design and construct two chambered MFC various types of material can be used like plastic and stainless still with coating ^[73-75]. These two compartments are either separated by proton exchange membrane or salt bridge. H type of MFC is very commonly used design. Figure 3B the two chambers are called as anode chamber and cathode chamber. Then the electrode can be fixed into each chamber. Material of the electrode can be of carbon or graphite. Carbon brush or carbon clothes can be used as an electrode. Anode and cathode electrode are connected by external wires to complete the electrical circuit ^[76-80].

H-shape frameworks are worthy for essential parameter examination, for example, looking at force creation utilizing new materials, or sorts of microbial groups that emerge amid the debasement of particular mixes, however they normally deliver low power densities. The measure of power that is created in these frameworks is influenced by the surface range of the cathode with respect to that of the anode ^[81-86] and the surface of the membrane ^[87]. The power density P delivered by these frameworks is ordinarily constrained by high interior resistance and cathode based losses ^[88-95]. Whenever contrasting power created by these frameworks, it bodes well to look at them on the premise of similarly measured anodes, cathodes, and membrane Using ferricyanide as the electron acceptor in the cathode chamber expands the force thickness because of the accessibility of a decent electron acceptor at high fixations ^[96]. Ferricyanide Expanded force by 1.5 to 1.8 times contrasted with a Pt-catalyst cathode and disintegrated oxygen.

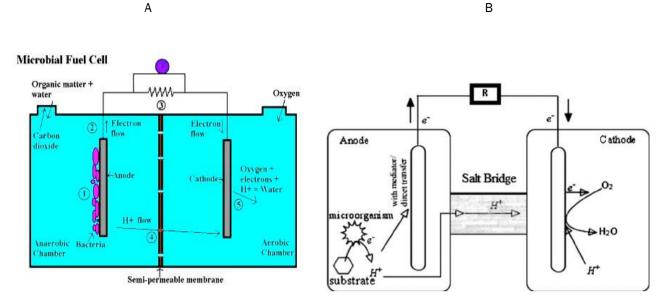


Figure 3: A Two chambered MFC separated by proton exchange membrane. B Two chambered MFC separated by salt bridge ^[67, 68]

Stacked MFC

These are another kind of development in which power devices are stacked to frame battery of fuel cell.^[97] This sort of development doesn't influence every cell's individual Coulombic proficiency however in together it expands the yield of by and large battery to be similar to ordinary force sources as appeared in figure 4. These can be either stacked in arrangement or stacked in parallel ^[98-99]. Both have their own particular significance and are high in force proficiency and can be for all intents and purposes used as force.

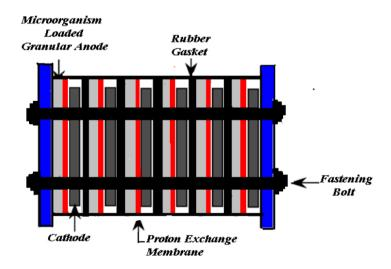


Figure 4: Schematic Design of Stacked type Microbial Fuel Cell

CONCLUSION

Production of electricity using PEM is more than the normal salt bridge MFC. Use of PEM increases the cost of construction of MFC. There is a need to find out the alternative to PEM, which can work as a mediator to exchange the electron efficiently at minimal cost. Further study on the design of MFC can be done before implementing on the large scale.

REFERENCES

- 1. Parkash A. Microbial Fuel Cells: A Source of Bioenergy. J Microb Biochem Technol 2016; 8: 247-255.
- 2. D. Singh, et al. Microbial fuel cells: A green technology for power generation. Annals of Biological Research 2010.
- 3. Sourish Karmakar et al. Design and Development of Microbial Fuel cells. Current Research 2010; 1029-1034.
- 4. Logan BE. Microbial Fuel Cells. John Wiley & Sons, New York, USA. 2008.
- 5. Booth D. Understanding Fuel Cells. Home Power, June-July. 1993.
- 6. Lewis NS and Nocera DG. Powering the planet: chemical challenges in solar energy utilization. Proc Natl Acad Sci USA. 2006; 103: 15729-15735.
- 7. Bullen RA, et al. Renewable Energy World Renewable fuel cell power from biogas. James & James Ltd., Nov-Dec. 2001.
- 8. Liu H, et al. Production of electricity during wastewater treatment using a single chamber microbial fuel cell. Environ Sci Technol. 2004; 38: 2281-2285.
- 9. Bunnetto H. 'Bugpower'-electricity from microbes. In A. Scott ed., Frontiers of Science. Blackwell Publishing, Cambridge, MA, USA. 1990; p; 66-82.
- 10. leropoulos IA, et al. Comparative study of three types of microbial fuel cell. Enzyme Microb Tech. 2005; 37: 238-245.
- 11. Davis F and Higson SP. Biofuel cells-recent advances and applications.BiosensBioelectron. 2007; 22: 1224-1235.
- 12. Pham TH, et al. Microbial fuel cells in relation to conventional anaerobic digestion technology. Eng Life Sci. 2006; 6: 285.
- 13. Logan BE and Regan JM. Electricity-producing bacterial communities in microbial fuel cells.Trends Microbiol. 2006; 14: 512-518.
- 14. Chaudhuri SK and Lovley DR. Electricity generation by direct oxidation of glucose in mediatorless microbial fuel cells.Nat Biotechnol. 2003; 21: 1229-1232.
- 15. Picioreanu C et al. Particle-Based Multidimensional Multispecies Biofilm Model. Appl Environ Microbiol 2004; 70; 3024-3040.
- 16. Picioreanu C et al. Mathematical model for microbial fuel cells with anodic biofilms and anaerobic digestion. Water Sci Technol. 2008; 57: 965.
- 17. Ramanavicius A. Enzymatic biofuel cell based on anode and cathode powered by ethanol. Biosens Bioelectron. 2008; 24: 767-772.
- 18. Jiansheng H et al. Electricity generation during wastewater treatment: An approach using an AFB-MFC for alcohol distillery wastewater. Desalination. 2011; 276: 373-378.
- 19. Chang IS et al. Continuous determination of biochemical oxygen demand using microbial fuel cell type biosensor.BiosensBioelectron. 2004; 19: 607-613.
- 20. Chang IS et al. Improvement of a microbial fuel cell performance as a BOD sensor using respiratory inhibitors. Biosensors and Bioelectronics 2005; 20: 1856-1859.
- 21. Cheng X et al. A review of PEM hydrogen fuel cell contamination: impacts, mechanisms, and mitigation. Journal of Power Sources. 2004; 305; 1280-1283.
- 22. Gong M et al. Sulfur-tolerant anode materials for solid oxide fuel cell application. Journal of Power Sources. 2007; 168: 289-298.
- 23. Kim IS et al. Microbial fuel cells: recent advances, bacterial communities and application beyond electricity generation. Environmental Engineering Research. 2008; 13: 51-65.
- 24. Kim JR et al. Evaluation of procedures to acclimate a microbial fuel cell for electricity generation. Applied Microbiology Biotechnology. 2005; 68: 23-30.
- 25. Lee J et al. Use of acetate for enrichment of electrochemically active microorganisms and their 16S rDNA analyses. FEMS Microbiology Letters. 2003; 223: 185-191.
- 26. Liu H et al. Production of electricity from acetate or butyrate using a single-chamber microbial fuel cell. Environment Science & Technology. 2003; 39: 658-662.
- 27. Pham TH et al. Improvement of cathode reaction of a mediator less microbial fuel cell. Journal of Microbiology Biotechnology 2008; 14: 324-329.
- 28. United Nations News Centre. World population expected to reach 9.6 billion by 2050. United Nations. New York, New York, USA. 2013.
- 29. Chitikela SR et al. Municipal wastewater treatment operations-the environmental and energy requirements. World Environmental and Water Resources Congress. 2012; pp: 2814-2822.
- 30. Shizas I and Bagley D Experimental determination of energy content of unknown organics in municipal wastewater streams. J Energy Eng. 2004; 130: 45-53.
- 31. Dhakal B and Joshi J Neutral Red Immobilized Graphite Felt Anodic Microbial Fuel Cell for Wastewater Treatment and Generation of Electricity. J Bioprocess Biotech. 2015; 5: 261.

- 32. Logan BE et al Microbial fuel cells: methodology and technology. Environ Sci Technol. 2006; 40: 5181-5192.
- 33. Parkash A et al. Utilization of Sewage Sludge for Production of Electricity using Mediated Salt Bridge Based Dual Chamber Microbial Fuel Cell. J Bioprocess Biotech 2015; 5; 251.
- 34. Pant D et al. A review of the substrates used in microbial fuel cells MFCs for sustainable energy production. BioresourTechnol. 101: 1533-1543.
- 35. Khraiwesh B Environmental Biotechnology under a Changing Climate. J Biotechnol Biomaterial. 2015; S8:e001.
- 36. Cronin C and Lo K Anaerobic treatment of brewery wastewater using UASB reactors seeded with activated sludge.BioresourTechnol. 64: 33-38.
- 37. Oliveira VB et al. A 1D mathematical model for a microbial fuel cell. Energy. 2013; 61: 463-471.
- 38. Calder MA Modelling of a microbial fuel cell. Department of Energy and Process Engineering, Norwegian University of Science and Technology. 2007.
- 39. Picioreanu C, Head IM, Katuri KP, van Loosdrecht MC, Scott K A computational model for biofilm-based microbial fuel cells. Water Res. 2013; 41: 2921-2940.
- 40. Zeng Y Modelling and simulation of two-chamber microbial fuel cell. J Power Sources 2010; 195: 79-89.
- 41. Zhuang L et al. Comparison of membrane-and cloth-cathode assembly for scalable microbial fuel cells: construction performance and cost. Process Biochem. 2010; 45: 929-934.
- 42. Zhou M et al. An overview of electrode materials in microbial fuel cells. J Power Sources. 2011; 196: 4427-4425.
- 43. Dumas C et al. Marine microbial fuel cell: use of stainless steel electrodes as anode and cathode materials. Electrochimica Acta. 2007; 53: 468-473.
- 44. Richter H et al. Electricity generation by Geobactersulfurreducens attached to gold electrodes. Langmuir. 2008; 24: 4376-4379.
- 45. Morris JM et al. Lead dioxide as an alternative catalyst to platinum in microbial fuel cells. Electrochemistry Commun. 2007; 9: 1730-1734.
- 46. Moon H et al. Continuous electricity production from artificial wastewater using a mediator-less microbial fuel cell. BioresourTechnol. 2006; 97: 621-627.
- 47. Goldammer T 2008The Brewer's Handbook: The Complete Book to Brewing Beer. Clifton: Apex Publishers.
- 48. Logan B, Cheng S, Watson V, Estadt G 2007 Graphite fiber brush anodes for increased power production in air-cathode microbial fuel cells. Environ Sci Technol 41: 3341-3346.
- 49. Turton R et al. Analysis, synthesis and design of chemical processes.2ndedn. Prentice Hall: Upper Saddle River, USA. 2002.
- 50. Xu J et al. Fouling of Proton Exchange Membrane PEM deteriorates the performance of microbial fuel cell. Water Res. 2012; 46: 1817-1824.
- 51. Parkash A. Characterization of Generated Voltage, Current, Power and Power Density from Cow Dung Using Double Chambered Microbial Fuel Cell. J Phys Chem Biophys. 2016; 6:208.
- 52. Parkash A. Microbial Fuel Cells: A Source of Bioenergy. J Microb Biochem Technol. 2016; 8:247-255.
- 53. Lee CY and Lin YH The Electricity Generation in Microbial Fuel Cells Using Reaeration Mechanism for Cathodic Oxygen Reduction. J Civil Environ Eng. 2015; 5:203.
- 54. Dannys E et al. Wastewater Treatment with Microbial Fuel Cells: A Design and Feasibility Study for Scale-up in Microbreweries. J Bioprocess Biotech. 2016; 6:267.
- 55. Dhakal B and Joshi J. Neutral Red Immobilized Graphite Felt Anodic Microbial Fuel Cell for Wastewater Treatment and Generation of Electricity. J Bioprocess Biotech 2015; 5:261
- 56. Anand Parkash. Impact of Salt Bridge on Electricity Generation from Hostel Sewage Sludge using Double Chamber Microbial Fuel Cell. 2015
- 57. Elmi HAS et al. Colour and COD Removal from Palm Oil Mill Effluent POME Using Pseudomonas Aeruginosa Strain NCIM 5223 in Microbial Fuel Cell. J Waste Resources. 2015; 4:181.
- 58. Parkash A et al. Utilization of Sewage Sludge for Production of Electricity using Mediated Salt Bridge Based Dual Chamber Microbial Fuel Cell. J Bioprocess Biotech. 2015; 5:251.
- 59. Parkash A et al. Impact of Salt Concentrations on Electricity Generation using Hostel Sludge Based Duel Chambered Microbial Fuel Cell. J Bioprocess Biotech. 2015; 5:252 doi:10.4172/2155-9821.1000252
- 60. Ko YH et al. Use of Bacterial Cellulose from Gluconacetobacter hansenii NOK21 as a Proton-permeable Membrane in Microbial Fuel Cells. J Microb Biochem Technol. 2015; 7:145-151.
- 61. Sekar N and Ramasamy RP. Electrochemical Impedance Spectroscopy for Microbial Fuel Cell Characterization. J Microb Biochem Technol. 2013; S6:004.
- 62. Ichihashi O and Hirooka K. Deterioration in the Cathode Performance during Operation of the Microbial

Fuel Cells and the Restoration of the Performance by the Immersion Treatment. J Microb Biochem Technol. 2013; S6:006.

- 63. Singhvi P and Chhabra M. Simultaneous Chromium Removal and Power Generation Using Algal Biomass in a Dual Chambered Salt Bridge Microbial Fuel Cell. J Bioremed Biodeg. 2013; 4:190.
- 64. Huggins T et al. Energy and Performance Comparison of Microbial Fuel Cell and Conventional Aeration Treating of Wastewater. J Microb Biochem Technol. 2013; S6:002.
- 65. D. I. Sharif et al. Voltage Generated From Mangrove Forest Sediment Microbial Fuel Cell Through MOdification Of Fuel Cell Components. 2015.
- 66. Chi M, et al. Graphite Felt Anode Modified by Electropolymerization of Nano-Polypyrrole to Improve Microbial Fuel Cell MFC Production of Bioelectricity. J Microb Biochem Technol. 2013; S12:004.
- 67. Paniagua-Michel J, Olmos-Soto J 2016 Modern Approaches into Biochemical and Molecular Biomarkers: Key Roles in Environmental Biotechnology. J Biotechnol Biomater. 2013; 6:216.
- 68. Randhawa KKS 2015 Environmental Biotechnology Research: Why it Matters now More Than Ever?. J Pet Environ Biotechnol. 2015; S6:e001.
- 69. Saldivar RP et al. Algae Biofuels Production Processes, Carbon Dioxide Fixation and Biorefinery Concept. J Pet Environ Biotechnol. 2014; 5:185.
- 70. Pérez L. Biofuels from Microalgae, A Promising Alternative. Pharm Anal Chem Open Access. 2016; 2:e103.
- 71. dos Santos RG et al. Thermochemical Liquefaction of Swine Manure as Feedstock for the Production of a Potential Biofuel. Innov Ener Res. 2015; 4:125.
- 72. Hong JW et al. Mass Cultivation from a Korean Raceway Pond System of Indigenous Microalgae as Potential Biofuel Feedstock. Oil Gas Res. 2016; 2:108.
- 73. Lewis Liu Z and Wang X. A Reference Model System of Industrial Yeast Saccharomyces cerevisiae is needed for Development of the Next-Generation Biocatalyst toward Advanced Biofuels Production. J Microb Biochem Technol 2015; 7:e125.
- 74. Lai EPC. Envisaging Environmental Biotechnology. J Phylogenetics Evol Biol 2013; 4:e119.
- 75. Chikawa N. Bioelectricity, Electrical Safety, and Electrostatics for Automatic Control of Physiological State and Function. Automat Control Physiol State Func 2015; 2:e101.
- 76. Chou YC et al. Genetic Engineering and Improvement of a Zymomonas mobilis for Arabinose Utilization and Its Performance on Pretreated Corn Stover Hydrolyzate. J Biotechnol Biomater. 2015; 5:179.
- 77. Saini KJ. Biofuel: A Ray of Hope for Sustainable Future. J Pet Environ Biotechnol. 2015; 6:229.
- 78. Alemán-Nava GS et al. Bioenergy Sources and Representative Case Studies in Mexico. J Pet Environ Biotechnol. 2014; 5:190.
- 79. Omer AM. Bioenergy for Energy or Materials: Future Perspective through Development of Management. Global J Technol Optim. 2014; 5:162.
- 80. Walia NK. Bioenergy- A Boon for Mankind. J Pet Environ Biotechnol. 2014; 5:e123.
- Zhou M and Gu T. The Next Breakthrough in Microbial Fuel Cells and Microbial Electrolysis Cells for Bioenergy and Bioproducts. J Microb Biochem Technol. 2013; S12:003.
- 82. Sticklen MB. Co-Production of High-Value Recombinant Biobased Matter in Bioenergy Crops for Expediting the Cellulosic Biofuels Agenda. Adv Crop Sci Tech. 2013; 1:e101.
- Silva LMS 2015 Microbial Production of Short Chain Alkanes: A Future Biofuel. Adv Genet Eng. 2015;
 4:136.
- 84. Wysocka J et al. The use of Alcohols and their Compounds as Biofuel and Gasoline Blends. J Civil Environ Eng. 2015; 5:187.
- 85. Slaughter G and Kulkarni T. Enzymatic Glucose Biofuel Cell and its Application. J Biochip Tissue Chip. 2015; 5:110.
- 86. Stephen S et al. Tracking Interfacial Adsorption/Desorption Phenomena in Polypropylene/Biofuel Media

using Trace Cr3+/Cr6+ and As3+/As5+-A Study by Liquid Chromatography-plasma Mass Spectrometry. J Pet Environ Biotechnol. 2015; 6:239.

- 87. Saini KJ. Biofuel: A Ray of Hope for Sustainable Future. J Pet Environ Biotechnol. 2015; 6:229.
- Saldivar RP et al. Algae Biofuels Production Processes, Carbon Dioxide Fixation and Biorefinery Concept. J Pet Environ Biotechnol. 2014; 5:185.
- 89. Swain KC. Biofuel Production in India: Potential, Prospectus and Technology. J Fundam Renewable Energy Appl. 2014; 4:129.
- 90. Sticklen MB et al. Towards Cellulosic Biofuels Evolution: Using the Petro-Industry Model. Adv Crop Sci Tech. 2014; 2:131.
- 91. Hasan R et al. Bioremediation of Swine Wastewater and Biofuel Potential by using Chlorella vulgaris, Chlamydomonas reinhardtii, and Chlamydomonas debaryana. J Pet Environ Biotechnol. 2014; 5:175.
- 92. Maallah R et al. Electro-Oxidation and Detection of Phenol on Metals Modified Carbon Paste Electrodes. Toxicol open access. 2016; 2:111.
- 93. Winkin N et al. Nanomaterial-modified Flexible Micro-electrode Array by Electrophoretic Deposition of Carbon Nanotubes. Biochip Tissue Chip. 2016; 6:115.
- 94. Yunus NAM et al. Characterization of Microelectrode Array of Dielectrophoretic Microfluidic Device. J Bioengineer & Biomedical Sci. 2016; 6:190.
- 95. Maallah R et al. Electro-Oxidation and Detection of Phenol on Metals Modified Carbon Paste Electrodes. Toxicol open access. 2016; 2:111.
- 96. Bertrand et al. A Natural Phosphate Electrode Modified with Antibiotic for the Detection of Bacteria. J Biosens Bioelectron. 2016; 7: 202.
- 97. Iyovo GD et al. Sustainable Bioenergy Bioprocessing: Biomethane Production, Digestate as Biofertilizer and as Supplemental Feed in Algae Cultivation to Promote Algae Biofuel Commercialization. J Microbial Biochem Technol. 2010; 2: 100-106.
- 98. Zhou M and Gu T. The Next Breakthrough in Microbial Fuel Cells and Microbial Electrolysis Cells for Bioenergy and Bioproducts. J Microb Biochem Technol. 2013; S12:003.
- 99. Parkash A. Design and Fabrication of a Double Chamber Microbial Fuel Cell for Voltage Generation from Biowaste. J Bioprocess Biotech. 2015; 5:246