

(An ISO 3297: 2007 Certified Organization)

### Vol. 3, Issue 5, May 2014

# Smart Grid Technology: Application and Control

Mag. Inż. Indrajeet Prasad

M.Sc., Department Of Control in Electrical Power Engineering, Politechnika Wrocławska, Wrocław, Poland

**ABSTRACT**: Before we can begin to modernize today's grid, we first need a clear vision of the power system required for the future. Understanding that vision, we can create the alignment necessary to inspire passion, investment, and progress toward the Smart Grid for the 21st century. The Smart Grid is a necessary enabler for a prosperous society in the future. Energy supply has become one of the most challenging issues facing the world in the 21st Century. Growing populations, more homes and businesses and a myriad of new appliances have caused energy demand to skyrocket in every part of the country. Utilities across the globe are trying to figure out how to bring their networks into the 21st century and the digital age. This effort to make the power grid more intelligent is generally referred to as creating a "smart grid". The industry sees this transformation to a smart grid improving the methods of delivery as well as consumption. In This Paper 'State of the Art' of Smart Grid along with the vision, application and control are introduced. This Paper also identifies the advantage, Growth and the problem for Smart Grid. The Paper also presents a case study of Implementation of Smart grid Technologies discussed on the basis of recent references and technical reports issued from government and research and academic authorities.

**KEYWORDS:** Smart Grid, Vision of Smart Grid, Smart grid technology and application, Renewable energy sources.

#### **I.INTRODUCTION**

The "smart grid" is a term used to describe the rapid infrastructure replacement of the electrical wiring system in the United States. When the advanced system is completely implemented, it will allow for communication features across the grids that are not currently available--hence the term "smart"[2]. A "smart grid" is simply an advanced electrical distribution system that has the capability to balance electrical loads from diverse, and often intermittent, alternative energy generation sources. One key component of the "smart grid" is the capacity to store electrical energy; this allows the demand from consumers to be met [1].

The Smart Grid is: Adaptive, with less reliance on operators, particularly in responding rapidly to changing conditions, Predictive, in terms of applying operational data to equipment maintenance practices and even identifying potential outages before they occur, Integrated, in terms of real-time communications and control functions, Interactive between customers and markets, Optimized to maximize reliability, availability, efficiency and economic performance Secure from attack and naturally occurring disruptions [3].

Today's power systems are designed to support large generation plants that serve faraway consumers via a transmission and distribution system that is essentially one-way. But the grid of the future will necessarily be a two-way system where power generated by a multitude of small, distributed sources—in addition to large plants—flows across a grid based on a network rather than a hierarchical structure [3].

In The Fig.1 Below [3], The Diagram illustrates this shift. In the first, we see today's hierarchical power system, which looks much like an organizational chart with the large generator at the top and consumers at the bottom. The second diagram shows a network structure characteristic of the fully realized smart grid.



(An ISO 3297: 2007 Certified Organization) Vol. 3, Issue 5, May 2014

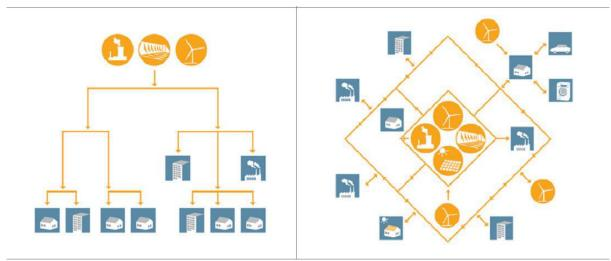


Fig.1: The Shift between today's Power system (left) and Realized Smart Grid [3].

The basic idea of Smart grids is about information and control as much as power management. Much of the information is sent over the power lines using broadband over power Lines (BPL), which superimpose information on top of the Electrical power. This information can reroute electricity around problem spots until the problem is fixed, and adjust power levels to match demands. Both power suppliers and power consumers can be accommodated by smart grids. Wind and solar power can add to the grid, and consumers can be charged higher rates during peak consumption hours and lower rates when consumption is low. Smart grids can even adjust for reduced output from solar cells on cloudy days and from wind turbines on still days, in addition to the increased demands from air conditioners on hot days. Smart grids can also quickly respond to natural failures "Disaster Avoidance" or terrorist attacks by rerouting around problems or closing down the network entirely. They also manage rolling brown outs to save electricity when demand exceeds production.

### **II.SMART GRID DRIVERS**

The forces now driving the development of the smart grid are as varied as they are influential. Environmental concerns are increasing around the globe, and that is driving the expansion of renewable energy on a larger scale than ever before. The widespread addition of wind, solar and other renewable presents operational challenges due to those sources' intermittent nature. A grid that can handle a generation mix with a high percentage of renewable, therefore, will become a necessity for those technologies to realize their full potential [6].

### **III.STATUS OF SMART GRID**

The smart grid is more than any one technology, and the benefits of making it a reality extend far beyond the power system itself. The transition from the grid we know today to the grid of tomorrow will be as profound as all of the advances in power systems over the last hundred years, but it will take place in a fraction of that time. It will require a new level of cooperation between industry players, advocacy groups, the public and especially the regulatory bodies that have such immediate influence over the direction the process will take. In the end, though, a fully realized smart grid will benefit all stakeholders [3].

Up until now smart integration of grid-connected photovoltaic (PV) systems is a concept that has been neglected in part due to the availability of subsidies. These subsidies given under different forms of national incentive schemes have made PV the fastest growing energy source in the last few years. In the future, as direct financial incentives and other types of subsidies to PV systems are gradually phased out, smarter grid interface will become an essential feature of future PV systems design [4].



(An ISO 3297: 2007 Certified Organization)

### Vol. 3, Issue 5, May 2014

#### **IV.SMART GRID TECHNOLOGY**

Renewable energy systems (RESs) cannot directly replace the existing electric energy grid technologies. The latter are far too well established to abandon, while the new technologies are not sufficiently developed to meet the total energy demand. Therefore, it is sensible to gradually infuse renewable energy sources into existing grids and transform the system over time [5].

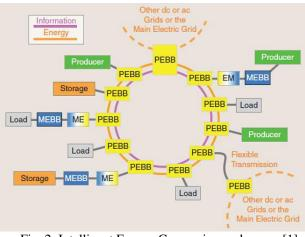


Fig. 2: Intelligent Energy Conversion nodes [1]

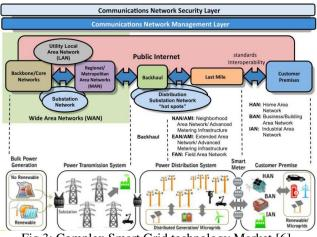


Fig.3: Complex Smart Grid technology Market [6]

A smart grid is modelled by two concentric circles the outer circle represents energy flow and the inner circle models information flow over communication networks. Different approaches to the management of energy flow in active grids integrating distributed power generation have been proposed. One of the most interesting ideas employs energy hubs to manage multiple energy carriers (e.g., electricity, natural gas, and district heating). Within each hub are energy converters that transform part of the energy flow into another form of energy. Fig. 2 is a possible scenario of the future power system based on smart-grid technologies, with power electronic building blocks (PEBBs) and With the development of smart grid technology, the intelligent meters will be likely to control home appliances, when users can adopt more sensible strategies to reduce the cost of electricity during the high electricity price. So peak load shifting can be achieved, and the system will tend to be more economic, intelligent and environmental friendly [1].



(An ISO 3297: 2007 Certified Organization)

### Vol. 3, Issue 5, May 2014

### V.SMART GRID PLATFORM

The smart grid can be conceptualized as an extensive cyber-physical system that supports and significantly enhances Controllability and responsiveness of highly distributed resources and assets within electric power systems. Renewable generation will make an increasingly important contribution to electric energy production into the future. Integration of these highly variable, widely distributed resources will call for new approaches to power system operation and control. Likewise, new types of loads, such as plug-in electric vehicles and their associated vehicle-to-grid potential, will offer challenges and opportunities [5].

The EU's Smart Grids technology platform summarizes the benefits of smart grids as follows. They [5]:

- 1. Better facilitate the connection and operation of generators of all sizes and technologies.
- 2. Allow consumers to play a part in optimizing the operation of the system.
- 3. Provide consumers with greater information and options for choice of supply.
- 4. Significantly reduce the environmental impact of the whole electricity supply system.
- 5. Maintain or even improve the existing high levels of system reliability, quality and security of
- 6. Supply and Maintain and improve the existing services efficiently and Foster market integration.

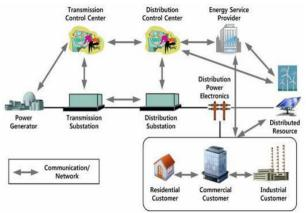


Fig.4: Control centre in all parts of the Grid [1]

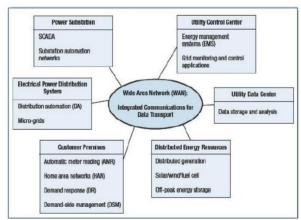


Fig. 5: An integrated communication system [1]

A realization is emerging that a new view of energy, beyond oil, coal and other fossil based fuels, will result in decentralized components of the electricity grid, a far cry from the central generation and structured system of the past [1].



(An ISO 3297: 2007 Certified Organization)

### Vol. 3, Issue 5, May 2014

#### VI.MODERN HARDWARE AND CONTROL FOR SMART GRID

A smart information network the energy internet for the electric grid is seen as necessary to manage and automate this new world.

Modern Hardware for Smart	Modern Control Methods
Grids	for Smart Grids
1 Power Electronic Devices	1 Distributed Intelligent
• Unified Power Flow	Agents
Controller (UPFC)	<ul> <li>Digital Relays</li> </ul>
<ul> <li>DVAR or DSTATCOM</li> </ul>	<ul> <li>Intelligent tap changer</li> </ul>
• Static Voltage Regulator	• Energy management
(SVR)	system
Static VAR Compensator	• Grid friendly appliance
(SVC)	controller
Solid State Transfer Switch	• Dynamic distributed
Dynamic Brake	power control
• AC/DC inverter	1
2 Superconductivity	2 Analytic Tools
First Generation wire	• System performance
HTS cable	monitoring and control
<ul> <li>Second Generation wire</li> </ul>	Phasor measurement
3 Distributed Generation	analysis
Microturbine	Weather prediction
Fuel Cell	Fast load flow analysis
• PV	• Market system
Wind Turbine	simulation
4 Distributed Storage	Distribution fault
Nas battery	location
Vanadium Redox Battery	• High speed
(VRB)	commutating
<ul> <li>Ultra capacitors</li> </ul>	3 Operational Application
• Superconducting Magnetic	SCADA
Energy Storage (SMES)	Substation Automation
5 Composite Conductors	Transmission     Automation
Aluminium Conductor	Distribution
Composite Core Cable	Automation
<ul><li>(ACCC Cable)</li><li>Aluminium Conductor</li></ul>	Demand Response
Composite Reinforced Cable	<ul> <li>Outage management</li> </ul>
(ACCR Cable)	<ul> <li>Asset optimization</li> </ul>
• Annealed aluminium, steel	F
supported (ACSS)	

 Table 1 : Modern Hardware control table of Smart Grid[6]

In the application technologies for SG, an Intelligent Universal Transformer (IUT) has been introduced by [7]. It is a power electronic base transformer introducing for Advanced Distribution Automation (ADA) in future. ADA is the state of art employing the new architecture based on both the flexible electrical network and open communication construction comprise the Future Distribution System. IUT is a basic resource enrolling a key point in ADA conceptual construction which is fundamental part in smart grid network. In [8] and [9], a distributed and integrated power systems, it is vital to ensure that each power source (generator, wind turbine, etc) is working within its allowed parameters. These parameters are normally based on the current power load that are

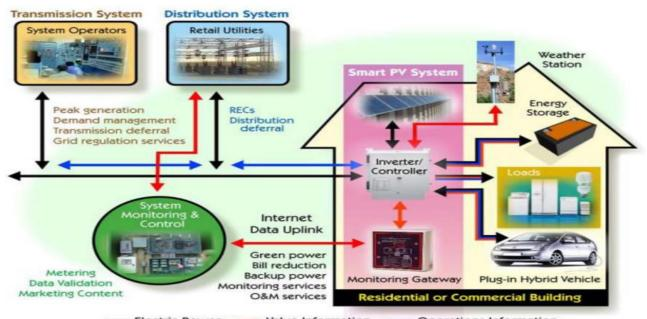


(An ISO 3297: 2007 Certified Organization)

### Vol. 3, Issue 5, May 2014

sometimes have been forecasted within regular intervals (weekly, monthly or yearly). Anyway, these non real-time forecasts have their drawbacks and may not supplying correct information when any of these events occurred[1]: 1. Sudden failure of any of the power sources.

2. Unexpected increase or decrease of power demand within a short timeframe.



- Electric Power - Value Information - Operations Information

Fig. 6: Solar energy grid integration system integrated with advanced distribution systems [1]

The future electrical grids will consist of large small-scale generation units of renewable energy sources and other disparate energy sources. Highly scalable and decentralized integrated communication, computing and power networks will be necessary to monitor these smart grids of the future[1].

### VII.SMART GRID TECHNOLOGY AND APPLICATION

Smart grid concepts encompass a wide range of technologies and applications. We describe a few below that are currently in practice with the caveat that, at this early stage in the development of smart grids, the role of control, especially advanced control, is limited [6]:

1. Advanced metering infrastructure (AMI) is a vision for two-way meter/utility communication. Two fundamental elements of AMI have been implemented. First, automatic meter reading (AMR) systems provide an initial step toward lowering the costs of data gathering through use of real-time metering information. Second, meter data management (MDM) provides a single point of integration for the full range of meter data. It enables leveraging of that data to automate business processes in real time and sharing of the data with key business and operational applications to improve efficiency and support decision making across the enterprise.

2. Distribution management system (DMS) software mathematically models the electric distribution network and predicts the impact of outages, transmission, generation, voltage/frequency variation, and more. It helps reduce capital investment by showing how to better utilize existing assets, by enabling peak shaving via demand response (DR), and by improving network reliability.

3. Geographic information system (GIS) technology is specifically designed for the utility industry to model, design, and manage their critical infrastructure. By integrating utility data and geographical maps, GIS provides a graphical view of the infrastructure that supports cost reduction through simplified planning.

i. Outage management systems (OMSs) speed outage resolution so power is restored more rapidly and outage costs are contained.



(An ISO 3297: 2007 Certified Organization)

### Vol. 3, Issue 5, May 2014

ii. Intelligent electronics devices (IEDs) are advanced, application-enabled devices installed in the field that process, compute, and transmit pertinent information to a higher level. IEDs can collect data from both the network and consumers' facilities (behind the meter) and allow network reconfiguration either locally or on command from the control center.

iii. Wide-area measurement systems (WAMS) provide accurate, synchronized measurements from across large-scale power grids. WAMS consist of phasor measurement units (PMUs) that provide precise, time-stamped data, together with phasor data concentrators that aggregate the data and perform event recording.

iv. Energy management systems (EMSs) at customer premises can control consumption, onsite generation and storage, and potentially electric vehicle charging. EMSs are in use today in large industrial and commercial facilities and will likely be broadly adopted with the rollout of smart grids.

Smart grid implementations are occurring rapidly, with numerous projects under way around the world. Projects such as Elektra's "distribution management system" improve quality of service by implementing next generation devices to manage and control information (SCADA), DMS to plan and optimize distribution system operations, and Arc FM/Responder to improve outage response times [6].

#### VIII.CASE STUDY OF IMPLEMENTATION OF SCADA SYSTEM FOR SMART GRID MONETERING AND CONTROL

In This Case Study[1], A new generation of Remote Terminal Unit (RTU) for SCADA system based on microcontroller for customer side distribution automation system is designed and implemented.



Fig. 7: 2 RTU's with Wireless High Power Module [1]



Fig 8: Two RTU's with MTU in operation mode [1].

We have a common trend of attempting to lower SCADA costs on RTU side. Our system goals are to go to deep in lowering the cost of RTU unit, freeing the software so lowering system cost, and to expand the open source technology culture away from the restricted one of the large companies. The Case Study Experiment presented microcontroller-based SCADA system with an open source software and graphical user interface is introduced in this paper. The implemented system is modular where the main terminal unit (MTU) with a human machine interface (HMI) can access many RTUs that can plug and play. The system is designed, implemented and gave excellent results in collecting data, transmitting, monitoring, and applying system control as well[1].



(An ISO 3297: 2007 Certified Organization)

### Vol. 3, Issue 5, May 2014

One of the most appropriate applications for SCADA is the remote area photovoltaic standalone systems. The SCADA is used as monitoring, control and management system. The system is tested in three mode; wired, wireless "local network" and broadcasting over network application. The following two figures show the images of the implemented new SCADA MTU and RTU's while test working [10] as shown in Fig. 8. RTU is composed of microcontroller Ethernet units (AT328 microcontroller board and Ethernet controller) serves as system server. The communication protocol software is open source SCADA software with multiple communication capability. The system is attached to an emulator board with analog and digital input and output capability as shown in Fig. 9 (below).

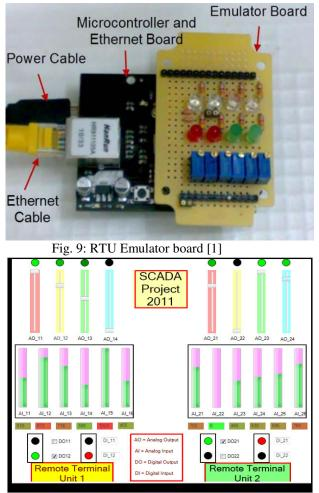


Fig.10: MTU, GUI Menu [1]

In the GUI HMI window; Fig. 10, left group shows the status and control signals of RTU\_1 while right group shows the status and control signals of RTU\_2. The upper four bars show the values of the output analog signals, matching could be found between the white LED's brightness and the high of each bar slider. Slider bar is used to control of the value of each output analog signal. The six bars in the middle represent the analog input signals, the high of each bar changes according to the change of each analog input signal. Each analog signal value is changing from 0 to 1023 decimal as 10-bit resolution A/D is used. This reading is displaying in a text box under the displayed bar taking a color varying from green to red according the strength of the signal as shown clearly in Fig. 13. The check boxes down shows the status of two digital output signals that controls the operation of green LED's. Each LED is illuminating according the related signal. The right two signals of each RTU block shows the status of digital input signal [1].

```
Copyright to IJAREEIE
```



(An ISO 3297: 2007 Certified Organization)

### Vol. 3, Issue 5, May 2014

#### IX.SMART GRID PROBLEMS

Smart grid power systems use digital technology to deliver electricity. They are being rolled out in the U.S. Though they are promoted as a means to create energy savings, some problems exist with this technology. Some of the problems inherent in smart grid power systems include customer privacy problems, security problems, grid volatility and inflexibility. Implementing a smart grid power system has considerable implications for personal privacy because the grid has the ability to control power access. Security experts believe that this technology may allow someone other than the customer to control the power supply. Some problems explained as [1]:

1. PRIVACY PROBLEMS: Security experts believe that smart grid technology may enable some people to get control of the power supply. Communication between utilities and the meters at residential homes and businesses increases the chance of someone gaining control over the power supply of a single building or an entire neighborhood.

2. GRID VOLATILITY: Smart Grid network has much intelligence at its edges; that is, at the entry point and at the end user's meter. But the grid has insufficient intelligence in the middle, governing the switching functions. This lack of integrated development makes the grid a volatile network. Engineering resources have been poured into power generation and consumer energy consumption, which are the edges of the network. However, if too many nodes are added to the network before developing the software intelligence to control it, the conditions will lead to a volatile smart grid.

#### X. CONCLUSION

Smart Grids are most comprehensive technology during recent years and it has been grown rapidly because of its benefits. It has many features and the transition to a fully implemented smart grid brings a host of benefits in an often symbiotic relationship:

GRID OPERATORS will enjoy a quantum improvement in monitoring and control capabilities that will in turn enable them to deliver a higher level of system reliability even in the face of ever-growing demand.

UTILITIES will experience lower distribution losses, deferred capital expenditures and reduced maintenance costs.

CONSUMERS will gain greater control over their energy costs, including generating their own power, while realizing the benefits of a more reliable grid.

THE ENVIRONMENT will benefit from reductions in peak demand, the proliferation of renewable power sources, and a corresponding reduction in emissions of CO2 as well as pollutants such as mercury.

"Smart grid" enabled distribution could reduce electrical energy consumption by 5-10%, carbon dioxide emissions by 13-25%, and the cost of power-related disturbances to business by 87%. (Source: The Electric Power Research Institute). Smart grid enabled energy management systems have proven in pilots to be able to reduce electricity usage by 10–15%, and up to 43% of critical peak loads. (Source: The Brattle Group, SMUD and PNNL.) The Smart Grid vision generally describes a power system that is more intelligent, more decentralized and resilient, more controllable, and better protected than today's grid.

#### REFERENCES

- [1] Mohhammad Zahran, "Smart Grid Technology, Vision Management and Control" WSEAS TRANSACTIONS on SYSTEMS, Volume 12, Issue 1, January 2013.
- [2] http://www.ehow.com/facts\_5974930\_smartgrid- definition.html.
- [3] ABB, "When Grid gets smart-ABB vision for the power system in the future", www.abb.com, ABB Inc., USCS 1411, 2008.
- [4] Azzopardi et.al, "Smart Integration of Future Grid-Connected PV Systems", IEEE, 2009.
- [5] Marco Liserre, Thilo Sauter, and John Y. Hung, "Future Energy Systems", IEEE Industrial Electronics Magazine, March 2010
- [6] T.Samad and A.M. Annaswamy, "The Impact of control technology- Control for renewable energy and Smart Grid" www.ieeecss.org. (eds), 2011.
- [7] Maryam Sadeghi, Magid Gholami, "Advanced Control Methodology for Intelligent Universal Transformers based on Fuzzy Logic Controllers", Recent Researches In Communications, Electrical & Computer Engineering, 10th WSEAS International Conference On Applications Of Computer Engineering (Ace '11), Playa Meloneras, Gran Canarias, Canary Islands, Spain, March 24-26, 2011.
- [8] R. Al-Khannak, B. Bitzer, "Grid Computing Technology Enhances Electrical Power Systems Implementations" 3rd IASME/WSEAS Int. Conf. on Energy & Environment, University of Cambridge, UK, February 23-25, 2008,
- R. Al-Khannak, L. Ye, "Integrating Grid Computing Technology for Developing Power Systems Reliability and Efficiency", 12th WSEAS International Conference on SYSTEMS, Heraklion, Greece, July 22-24, 2008
- [10] Mohamed Zahran, Yousry Atia and Ahmed AbulMagd, "A Developed SCADA for Remote PV Systems", Engineering Research Journal, Minoufiya University, Vol. 32, Issue No. 4, July 2011



(An ISO 3297: 2007 Certified Organization)

### Vol. 3, Issue 5, May 2014

#### BIOGHRAPHY



**Indrajeet Prasad** received the M.Sc. degree in Control in Electrical Power Engineering from Politechnika Wroclawska, Poland in 2013. He received the B.Tech. degree in Electronics and Instrumentation Engineering from West Bengal University of Technology,India in 2011.

He have done an apprenticeship with ABB and worked on his master degree project "Adaptation of Gas and Steam flow correction function to the SIL-3 requirements" in 2012-'13. He was the vice-President of an International scientific Circle "WINDMILL" at Politechnika Wroclawska for 2012-'13. His main interests of research are Control in Electrical Engineering, A.I. Technology and Application and E. & I. Engineering.