Some Biological Aspects of *Rhopalosiphum maidis* (Fitch) Reared on Five Corn Hybrids under Laboratory Conditions

Salman AMA¹, Abd El-Aleem SSD^{1*}, Saadia AAS² and Mohamed AMY²

¹Plant Protection Department, Sohag University, Egypt

²Field Crop Pests Department, Plant Protection Institute, Agriculture Research Center, Egypt

Research Article

Received date: 18/09/2017 Accepted date: 22/09/2017 Published date: 29/09/2017

*For Correspondence

Abd El-Aleem SSD, Plant Protection Department, Faculty of Agriculture, Sohag University, Egypt, Tel: +20 112428001.

E-mail: abdelalem2011@yahoo.com

Keywords: Biological aspects, Hybrids, Nymphal stage, Maize, *Rhopalosiphum maidis*

ABSTRACT

The effects of five corn hybrids on some biological parameters of *R. maidis* were studied under laboratory conditions. The lowest developmental time of nymphal stage was recorded on Hi-Tech-2066 with 5.13 days. The highest mean number of offspring was recorded on Hi-Tech-2066 (46.20 nymphs/ female), while Hybrids Watania-6 and 131 gave the significantly lower mean number of 30.67 and 29.80 nymphs/ female. The same results were obtained for Mean No. of offspring/day. The longest and the shortest adult longevity of *R. maidis* recorded on Hi-Tech-2066 and Watania-6, respectively. However, the longest and the shortest life cycle duration were recorded on hybrid 132 and hybrid Watania-6, respectively. The duration of the longest generation time was recorded on hybrid 131 (6.87 days) followed insignificantly by hybrid 132 (6.53 days). However, the duration of the shortest generation time was recorded on hybrid Hi-Tech 2066 (5.80 days) by insignificant differences with Watania-6 and Hi-Tech 2031 with 6.27 days for both.

INTRODUCTION

Maize (*Zea mays* L.) is a widely cultivated crop. The production of the Arab Republic of Egypt reached to about 1% of the total global production during (2000-2013) while Egypt represents the third place at the level of the African continent ^[1].

Yield and quality of corn are severely affected by many pests, especially, aphids which consider one of the major pests causing severe damage every year. Aphid is a sap-sucking homopteran insect, causing mechanical harm and malnutrition to plants by the removal of phloem sap and also transmits various plant viruses such as maize mosaic stripe virus ^[2]. Corn leaf aphid (*Rhopalosiphum maidis* Fitch), a polyphagous species of aphid known to attack more than 30 genera of the Gramineae and most cereal crops, was originally an Asiatic species, but is now distributed worldwide in the tropics, subtropics, and warmer temperate regions ^[3]. Severe infestation of this aphid can cause serious yield losses of cereals through feeding damage, tassel cover by honeydew ^[4-8]. In Egypt, it feeds on many graminaceous weeds and cereals and is a serious pest of corn crops ^[9].

It has been proved difficult to control aphids by using insecticides and indiscriminate pesticide usage is harmful to natural predators of aphids, the environment and human health ^[10]. It As a result of concerns related to human health, non-target organisms and the environment, the reduction of pesticide use in corn agriculture is an important goal. A means to achieve this goal is through the development and adoption of the integrated pest management (IPM) strategy, an ecologically based strategy that promotes the use of non-chemical control tactics. Pesticides are a key component of IPM, but they are only used when all other options fail to control the pest. The continued availability of pesticide options is in jeopardy due to the development of resistant pests and changes in pesticide regulations.

Alternatives may be developed for corn. The development of effective and rational management of *R. maidis* relies on a thorough understanding of the biology of the pest and in particular, of the effect of corn cultivars on key life history parameters governing the developmental time, fecundity, generation, adult longevity and adult life cycle. The use of relatively resistant hybrids may lessen the harmful effects by this aphid ^[11]. So, the present work illustrates the results of laboratory experiments on the effects of certain corn hybrids on some important life cycle parameters of *R. maidis* under laboratory conditions.

MATERIALS AND METHODS

Corn Plants

Five maize hybrids, namely, Single crosses of Hi-Tech-2066, Watania-6, 131, 132 and Hi-Tech 2031 were used for this study. To establish plant materials for conducting each experiment, fresh corn leaf pieces (4-5 cm) were used.

Aphids Culture

The aphids used in the experiments were collected from a corn field at Shandweel Agricultural Research Station, Sohag Governorate. Aphid colonies were maintained on the young plant in a climatic room held at $25 \pm 1^{\circ}$ C, a relative humidity of $65 \pm 5\%$ and a light regime of 16 h light: 8 h dark. The offspring had been reared under these conditions before the aphid individuals were used in the experiments.

Development, Longevity and Fecundity

To evaluate the nemphal development, selected apterous females from a stock culture were transferred onto excised corn leaf discs placed upside down on wet filter papers in Petri dishes. The newly born nymphs, less than 24 h old, from the Petri dish were transferred separately to each of the fresh-cut corn leaf disc in a Petri dish (9 cm diameter × 1.5 cm deep) using a fine hair brush. All replications in which the nymphs died within 24 h after transfer were omitted. The filter papers in the Petri dishes were wetted daily and every day, the aphids were transferred to new corn leaf discs. The nymph on each Petri dish was checked daily under a stereoscopic microscope and their survival recorded. The presence of discarded exuviae was used to determine when molting had occurred. Experiments were carried out in a climatic cupboard under a constant temperature of 25 ± 1 °C, at $65 \pm$ 5% relative humidity and a light: dark photoperiod of 16: 8 h. After the immatures became adults, they were observed daily for reproduction and survival and all new-born nymphs were removed. Observations were recorded until all of the aphids died.

The developmental time for each instar was recorded and included. Nymphal instar, the duration for adult, pre-reproductive, reproductive and post-reproductive periods, the life cycle, fecundity and the average number of offspring produced daily were determined for each individual aphid. These parameters were examined for fifteen aphids at 25±1°C on each corn hybrid. Throughout the study, fresh corn leaves were provided to aphids every day. The experiment was conducted under completely randomized design with 15 replications.

Data Analyses and Statistics

For the purpose of statistical analysis, data obtained were statistically analyzed using one – way analysis of variance. Mean values were separated by the least significant difference (L.S.D.) procedure at P=5%^[12].

RESULTS AND DISCUSSION

Developmental Times of Immature Stage

Developmental times of different nymphs of *R. maidis* on five corn hybrids are presented in **Table 1**, also, illustrated in **(Figure 1)**. No significantly differences were found between corn hybrids on the development of 1st, 2nd, 3rd and 4th nymphal instars. The 1st instar recorded 1.07, 1.47, 1.53, 1.33 and 1.40 days when reared on Hi-Tech-2066, Watania-6, 131, 132 and Hi-Tech 2031 hybrids, respectively, while the 2nd instar required 1.47, 1.33, 1.60, 1.20 and 1.40 days when reared on the previous corn hybrids, respectively. For 3rd instar, nymphs reared on Hi-Tech-2066, Watania-6, 131, 132 and Hi-Tech 2031 hybrids required 1.27, 1.40, 1.40, 1.67 and 1.27 days, respectively to develop, however, the 4th instar recorded 1.33, 1.47, 1.47, 1.73 and 1.73 days on previous corn hybrids, respectively. Similar trend was recorded for nymphs development of *R. maidis* which was reared on barley by El-Sheikh et al. and *R. padi* reared on wheat by El-Fatih et al. ^[13,14]. Also, data revealed that the corn hybrid showed significant effect on the total developmental time of nymphal stage. The lowest developmental time was recorded on Hi-Tech-2066 with 5.13 days. No differences were found between the rest hybrids. Watania-6, 131, 132 and Hi-Tech 2031 hybrids recorded 5.67, 6.00, 5.93 and 5.80 days, respectively. The previous data are in agreement with Bayhan who find that total developmental time of *R. maidis* nymphs showed significant differences within the corn cultivars tested ^[15]. Also, Razmjou and Golizadeh reported that the developmental time of *R. maidis* nymphs differed significantly among the six maize hybrids used ^[11].

No.	Hybrids	1st instar	2nd instar	3rd instar	4th instar	Nymphal stage
1	Hi-Tech-2066	1.07 A	1.47 A	1.27 A	1.33 A	5.13 B
2	Watania-6	1.47 A	1.33 A	1.40 A	1.47 A	5.67 A
3	131	1.53 A	1.60 A	1.40 A	1.47 A	6.00 A
4	132	1.33 A	1.20 A	1.67 A	1.73 A	5.93 A
5	Hi-Tech 2031	1.40 A	1.40 A	1.27 A	1.73 A	5.80 A
F value		2.22	1.4	1.71	2.02	3.86*
LSD05%		N.S.	N.S.	N.S.	N.S.	0.51

Table 1. Developmental times of immature stages of *R. maidis* on some corn hybrids.

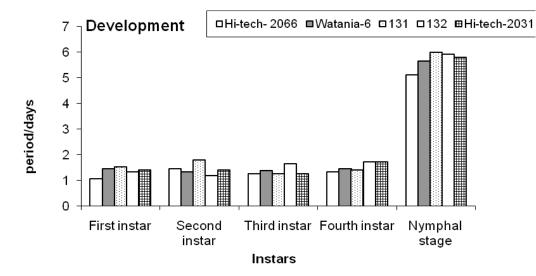


Figure 1. Developmental times of immature stages of R. maidis on some corn hybrids.

Reproductive Period

Data in **Table 2** represent the effect of five corn hybrids on pre-reproductive, reproductive and post-reproductive periods. Data showed that no significant differences were found between hybrids for pre-reproductive period. Aphid adults reared on Hi-Tech-2066, Watania-6, 131, 132 and Hi-Tech 2031 hybrids recorded 0.67, 0.60, 0.87, 0.60 and 0.47 days, respectively. However, the corn hybrids effected on reproductive period of aphid. Corn hybrids can divided into two significantly groups, the 1st and the highest group included Hi-Tech-2066, 132 and Hi-Tech 2031 hybrids with average means of 12.07, 12.13 and 11.73 days, respectively, and the 2nd and the lowest group consisted of Watania-6 and 131 hybrids with average means of 10.00 and 9.87 days, respectively. Data of **Table 2** indicated that no significant differences were found between hybrids for post-reproductive period. Aphid adults reared on Hi-Tech-2066, Watania-6, 131, 132 and Hi-Tech 2031 hybrids recorded 1.33, 0.80, 0.93, 0.87 and 1.07 days, respectively (**Figure 2**). Also, Auad et al. found that the pre-reproductive, reproductive and post-reproductive periods of *R. padi* were 1.86, 6.75 and 1.40 days, respectively on 24 C° when reared on signal grass ^[16].

Fecundity

Data of **Table 2** revealed that the total number of offspring per female affected significantly by corn hybrid. The highest mean number of nymphs was recorded on adults reared on Hi-Tech-2066 (46.20 nymphs/ female) followed insignificantly by Hi-Tech 2031 (42.20 nymphs/ female), then hybrid 132 (39.00 nymphs/female), with insignificant difference with Hi-Tech 2031. Hybrids Watania-6 and 131 gave the significantly lower mean number of 30.67 and 29.80 nymphs/female, with insignificant difference between them (**Figure 3**). Offspring/ day, hybrids can arrange into three significant groups, the Hi-Tech-2066 was in the 1st one, Hi-Tech 2031 were in the 2nd one and Watania-6, 131 and 132 were in the 3rd group. No significant differences were found between the 2nd group and the other two groups. Aphid adults reared on Hi-Tech-2066, Watania-6, 131, 132 and Hi-Tech 2031 hybrids produced 3.97, 3.16, 3.04, 3.23 and 3.62 nymphs/ day, respectively (**Figure 3**). The present results were in partial agreement with those of Agamy et al. Taheri et al. studied the effect of six wheat cultivars on fecundity of *R. padi* ^[17,18].

Table 2. Pre-reproductive, reproductive and post-reproductive periods and fecundity of *R. maidis* on some corn hybrids under laboratory conditions.

No.	Hybrids	Pre- reproductive period	Reproductive period	Post- reproductive period	Fecundity	
					No. of progeny/ female	Mean No. of offspring/ day
1	Hi-Tech-2066	0.67 A	12.07 A	1.33 A	46.20 A	3.97 A
2	Watania-6	0.60 A	10.00 B	0.80 A	30.67 C	3.16 B
3	131	0.87 A	9.87 B	0.93 A	29.80 C	3.04 B
4	132	0.60 A	12.13 A	0.87 A	39.00 B	3.23 B
5	Hi-Tech 2031	0.47 A	11.73 A	1.07 A	42.20 AB	3.62 AB
F value		0.86	5.57*	1.08	12.72**	3.15*
LSD _{05%}		N.S.	1.38	N.S.	5.81	0.62

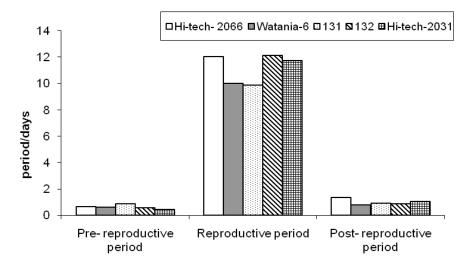
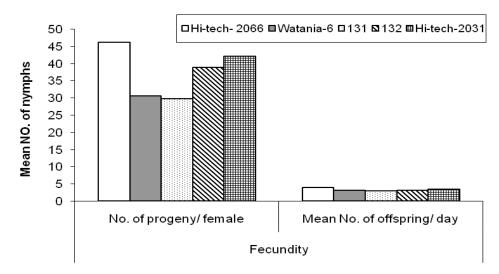
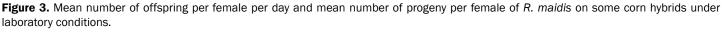


Figure 2. Pre-reproductive, reproductive and post-reproductive periods of R. maidis on some corn hybrids under laboratory conditions.





Longevity, Life Cycle and Generation

Data in **Table 3** summarized Longevity, life cycle and generation period of *R. miadis* on some corn hybrids. There were significant differences in adult longevity of *R. maidis* reared on the corn hybrids examined. The longest adult longevity of *R. maidis* recorded on Hi-Tech-2066 by insignificant differences with 132 and Hi-Tech 2031 hybrids with average numbers of 14.07, 13.60 and 13.27 days, respectively. While, the shortest adult longevity was recorded on Watania-6 by insignificant difference with hybrid 131 with average numbers of 11.40 and 11.67 days, respectively (**Figure 4**). There were significant differences in life cycle of *R. maidis* reared on the corn hybrids examined. The longest life cycle duration was recorded on hybrid 132 followed insignificantly by Hi-Tech-2066 then Hi-Tech 2031 with average numbers of 19.53, 19.20 and 19.07 days, respectively. However, the shortest life cycle duration was recorded on hybrid 131 with average numbers of 17.07 and 17.67 days, respectively. No significant differences were found between the last one and Hi-Tech 2066 Hi-Tech 2031 hybrids (**Figure 4**). The duration of the longest generation time was recorded on hybrid 131 (6.87 days) followed insignificantly by hybrid 132 (6.53 days). However, the duration of the shortest generation time was recorded on hybrid Hi-Tech 2066 (5.80 days) by insignificant differences with 6.27 days for both. Also, no significant differences were found between the last two hybrids and hybrids of 131 and 132. The longevity of this aphid was studied by Kuo et al. on corn. Also, Descamps Chopa studied some growth parameters of *R. padi* on some cereal crops ^[19,20].

From the previous results it can be concluded that, corn hybrids have a significant effect on some biological aspects of *R*. *maidis*.

No. **Hybrids** Longevity Life cycle **Generation time** 1 Hi-Tech-2066 19.20 AB 5.80 B 14.07 A 2 Watania-6 11.40 B 17.07 C 6.27 AB 3 131 11.67 B 17.67 BC 6.87 A 132 4 13.60 A 19.53 A 6.53 A Hi-Tech 2031 5 13.27 A 19.07 AB 6.27 AB 5.54* 3.56* 2.62* F value LSD 1.47 1.65 0.7

Table 3. Longevity, life cycle and generation time of *R. miadis* on some corn hybrids under laboratory conditions.

Note: Means within a column sharing the same letter are not significantly different at 5% propability.

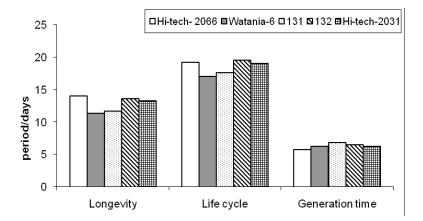


Figure 4. Longevity, life cycle and generation time of *R. miadis* on some corn hybrids.

REFERENCES

- 1. Abd el Fatah HY, et al. An economic analysis for maize market in Egypt. Middle East J Agric Res. 2015;4:873-878.
- 2. Zhang GX and Zhong TS. Economic insect fauna of China. 1st ed. Science Press, China; 1983.
- 3. Blackman RL and Eastop VF. Aphids on the World's Crops: An identification and information guide. 2nd ed. John Wiley & Sons, New York; 2000.
- 4. Everly RT. Loss in corn yield associated with the abundance of the corn leaf aphid, Rhopalosiphum maidis, in Indiana. J Econ Entomol. 1960;53:924-932.
- 5. Foott, WH and Timmins PR. Effects of infestations by the corn leaf aphid, Rhopalosiphum maidis (Homoptera: Aphididae), on field corn in southwestern Ontario. Can Entomol. 1973;105:449-458.
- 6. Kieckhefer RW and Kantack BH. Losses in yield in spring wheat in South Dakota caused by cereal aphids (Homoptera: Aphididae). Environ Entomol. 1980;73:582-585.
- 7. Kieckhefer RW and Kantack BH. Yield losses in spring barley caused by cereal aphids. J Econ Entomol. 1986;79:749-752.
- 8. Bing, JW, et al. Seedling stage feeding by corn leaf aphid (Homoptera: Aphididae): influence on plant development in maize. J Econ Entomol. 1991;84:625-632.
- 9. El-Ibrashy MT, et al. Laboratory studies on the biology of the corn leaf aphid, Rhopalosiphum maidis (Homoptera: Aphididae). Entomol Exp Appl. 1972;15:166-174.
- 10. Whitten MJ and Oakenshott JG. Opportunities for modern biotechnology in control of insect pests and weeds with special reference to developing countries. FAO Plant Prot Bull. 1991;39:155-181.
- 11. Razmjou J and Golizadeh A. Performance of corn leaf aphid, Rhopalosiphum maidis (Fitch) (Homoptera: Aphididae) on selected maize hybrids under laboratory conditions. Appl Entomol Zool. 2010;45:267-274.
- 12. Snedecor GW and Cochran WG. Statistical Methods, 7th ed. Ames, Iowa State University Press; 1980.
- 13. El-Sheikh MAK, et al. Life table- parameters and heat units for the corn leaf aphid, Rhopalosiphum maidis (fitch), reared on barley host plant. 4th conference on recent technologies in agriculture. 2009;4:101-109.
- 14. El-Fatih MM, et al. Biological aspects and thermal requirements of the bird cherry-oat aphid, Rhopalosiphum padi (Linnaeous), reared on wheat seedling. J Plant Prot and Path. 2015;6:1663- 1670.

- 15. Bayhan E. Impact of certain corn cultivars on some biological parameters of Rhopalosiphum maidis (Fitch) tera: Aphididae). African J Biotech. 2009;8:785-788.
- 16. Auad AM, et al. The impact of temperature on biological aspects and life table of Rhopalosiphum padi (Hemiptera: Aphididae) fed with signal grass. Florida Entomologist. 2009;92:569–577.
- 17. Agamy EA, et al. Biological studies on certain aphid species and their parasitoid Aphidius matricariae Hal. (Hymenoptera: Aphidiidae). Proceeding of the Int Egyptian-Romanian Conference of Zagazig University. 2003;77-89.
- 18. Taheri S, et al. Fecundity and development rate of the bird cherry-oat aphid, Rhopalosiphum padi (L) (Hom.: Aphididae) on six wheat cultivars. Plant Protect Sci. 2010;46;72-78.
- 19. Kuo MH, et al. Temperature effects on life history traits of the corn leaf aphid, Rhopalosiphum maidi (Homoptera: Aphididae) on corn in Taiwan. Appl Entomol Zool. 2006;41:171-177.
- 20. Descamps LR and Chopa CS. Population growth of Rhopalosiphum padi. (homoptera aphididae) on differen cereal crops from the semiarid pampas of argentina under laboratory conditions. Chilean. J Agri Res. 2011;71;390-394.